REVIEW

Open Access



Experiences from the anatomy track in the ontology alignment evaluation initiative

Zlatan Dragisic, Valentina Ivanova, Huanyu Li and Patrick Lambrix^{*} 💿

Abstract

Background: One of the longest running tracks in the Ontology Alignment Evaluation Initiative is the Anatomy track which focuses on aligning two anatomy ontologies. The Anatomy track was started in 2005. In 2005 and 2006 the task in this track was to align the Foundational Model of Anatomy and the OpenGalen Anatomy Model. Since 2007 the ontologies used in the track are the Adult Mouse Anatomy and a part of the NCI Thesaurus. Since 2015 the data in the Anatomy track is also used in the Interactive track of the Ontology Alignment Evaluation Initiative.

Results: In this paper we focus on the Anatomy track in the years 2007–2016 and the Anatomy part of the Interactive track in 2015–2016. We describe the data set and the changes it went through during the years as well as the challenges it poses for ontology alignment systems. Further, we give an overview of all systems that participated in the track and the techniques they have used. We discuss the performance results of the systems and summarize the general trends.

Conclusions: About 50 systems have participated in the Anatomy track. Many different techniques were used. The most popular matching techniques are string-based strategies and structure-based techniques. Many systems also use auxiliary information. The quality of the alignment has increased for the best performing systems since the beginning of the track and more and more systems check the coherence of the proposed alignment and implement a repair strategy. Further, interacting with an oracle is beneficial.

Keywords: Ontology alignment, Biomedical ontologies, Ontology alignment evaluation initiative

Background

In recent years many ontologies have been developed and many of those contain overlapping information. Knowledge of the inter-ontology relationships is important in many cases. One example case is when we want to use multiple ontologies, e.g., companies may want to use community standard ontologies and use them together with company-specific ontologies. Other example cases are integration, search and analysis of data in an environment where different data sources in the same domain have been annotated with different but similar ontologies. It has been realized that this is a major issue and much research has been performed on ontology alignment, i.e., finding mappings or correspondences between concepts and relations in different ontologies [42]. The research field of ontology alignment is very active with its

*Correspondence: patrick.lambrix@liu.se

Department of Computer and Information Science and Swedish e-Science Research Centre, Linköping University, Linköping, Sweden own yearly workshop as well as a yearly event, the Ontology Alignment Evaluation Initiative (OAEI, http://oaei. ontologymatching.org/, e.g., [41]), that focuses on evaluating systems that automatically generate correspondence suggestions. Many systems have been built and overviews are found in [87, 99, 123, 144, 145] and at the ontology matching web site http://www.ontologymatching.org. The proceedings of the yearly Ontology Matching workshop contain descriptions of the systems participating in the OAEI as well as summary papers discussing the performance results for these systems in the OAEI.

One of the longest running tracks in the OAEI is the Anatomy track which focuses on two ontologies from the biomedical domain. This domain is one of the earliest adopters of ontologies and a number of large ontologies have been developed and are maintained. This domain manages large volumes of high-complexity data with intricate relationships. Focusing on a particular domain allows the tools to exploit its inherent properties (for instance,



© The Author(s). 2017 **Open Access** This article is distributed under the terms of the Creative Commons Attribution 4.0 International License (http://creativecommons.org/licenses/by/4.0/), which permits unrestricted use, distribution, and reproduction in any medium, provided you give appropriate credit to the original author(s) and the source, provide a link to the Creative Commons license, and indicate if changes were made. The Creative Commons Public Domain Dedication waiver (http://creativecommons.org/publicdomain/zero/1.0/) applies to the data made available in this article, unless otherwise stated. it limits the possible meanings of concept labels) and to exploit existing resources as background knowledge. The Anatomy track was started in 2005. In 2005 and 2006 the task in this track was to align the Foundational Model of Anatomy and the OpenGalen Anatomy Model. Since 2007 the ontologies used in the track are the Adult Mouse Anatomy and a part of the NCI Thesaurus. Since 2015 the data in the Anatomy track is also used in the Interactive track of the OAEI.

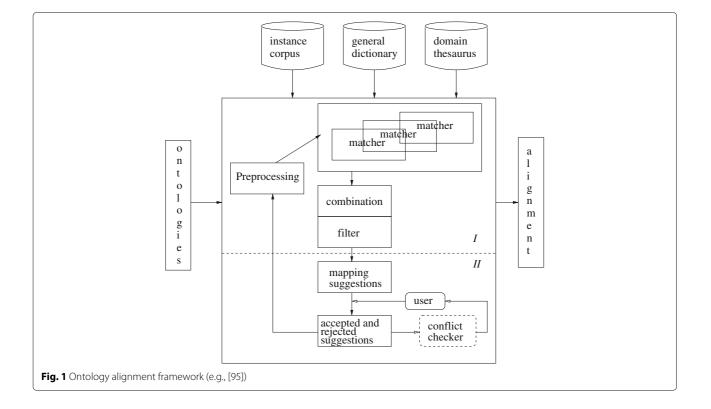
In this paper we focus on the Anatomy track in the years 2007-2016 and the Anatomy part of the Interactive track in 2015-2016. We describe the data set (ontologies and reference alignment) and the changes it went through during the years as well as the challenges it poses in "OAEI anatomy data and tasks" Section. Further, we give an overview of all systems that participated during these years in the Anatomy track and the techniques they have used ("Participating systems" Section). We discuss the performance results of all systems that participated during these years in the Anatomy track task 1 ("Results in the OAEI anatomy track - task 1" Section), tasks 2 and 3 ("Results in the OAEI anatomy track - task 2 and 3" Section), task 4 ("Results in the OAEI anatomy track - task 4" Section) as well as in the Anatomy part of the Interactive track ("Results in the OAEI interactive track - anatomy" Section). We note that we do not show all the performance results of the individual systems over the years, but instead summarize the general trends. Our paper focuses on the whole period that the track was organized and deals with trends and overviews and multiple systems over the years rather than with individual systems. For results of the individual systems we refer to http://oaei.ontologymatching.org/ as well as the OAEI summary papers¹ in the proceedings of the Ontology Matching workshops. Further, we summarize our observations² and discuss some possible improvements and changes for the Anatomy track in "Conclusion" Section. We start however with some general information about ontology alignment and the evaluation of ontology alignments.

Ontology alignment and ontology alignment evaluation

In this section we give some background on ontology alignment. We describe a framework for such systems as well as the measures that are usually used for measuring the performance of ontology alignment systems.

Ontology alignment

Many ontology alignment systems, although not all, are based on the computation of similarity values between entities in different ontologies and can be described as instantiations of the general framework in Fig. 1. The framework consists of two parts. The first part (I in Fig. 1) computes correspondence suggestions (sometimes called mapping suggestions or candidate mappings). The second



part (II) interacts with the user to decide on the final alignment (partly evaluated in the Interactive track). An alignment algorithm receives as input two source ontologies. Part I typically contains different components. A preprocessing component can be used to modify the original ontologies, e.g., to partition the ontologies into mappable parts thereby reducing the search space for finding correspondence suggestions. The algorithm can include several matchers that calculate similarities between the entities from the different source ontologies or mappable parts of the ontologies. They often implement stringbased, structure-based, constraint-based and instancebased strategies, as well as strategies that use auxiliary information or a combination of these. Correspondence suggestions are then determined by combining and filtering the results generated by one or more matchers. Common combination strategies are the weighted-sum and the maximum-based strategies. The most common filtering strategy is the (single) threshold filtering. By using different preprocessing, matching, combining and filtering techniques, we obtain different alignment strategies. The result of part I is a set of correspondence suggestions. In part II the suggestions are then presented to the user, a domain expert, who accepts or rejects them. The accepted suggestions are part of the final alignment. In an interactive system the acceptance and rejection of suggestions may also influence further suggestions. Further, in parts I (not in the figure) and II reasoning may be used to check for conflicts and incoherence (see below) and the suggested alignment (and ontologies) may be repaired. There can be several iterations of parts I and II. The output of the alignment algorithm is a set of correspondences between entities from the source ontologies.

Performance measures

The performance of the systems in the OAEI has typically been evaluated using measures related to the quality of the alignment suggested by the systems (precision, recall and F-measure with respect to a reference alignment) as well as the *run time* of the systems. The *precision* of a system is the ratio of the number of correctly suggested correspondences by the system to the number of suggested correspondences by the system. The *recall* of a system is the ratio of the number of correctly suggested correspondences by the system to the number of correct correspondences by the system to the number of correct suggested correspondences by the system to the number of correct as system is a harmonic mean between precision and recall and is defined as:

$$F_{\alpha} = (1 + \alpha) \frac{precision \cdot recall}{\alpha \cdot precision + recall}$$

In addition to these measures the Anatomy track has also computed the recall+ of the systems. As anatomy ontologies often contain similar names, even for different species [64], it is expected that a matcher based on string similarity should do well. Therefore, such a matcher, called StringEquiv, that combines a normalization step and exact string matching, was implemented. The resulting correct suggestions of this matcher were called 'trivial correspondences' and used as a baseline for recall+. In the most recent reference alignment there are 946 such correspondences out of a total of 1516 correspondences. The *recall*+ of a system is the recall of the system on the part of the reference alignment that was not found by StringEquiv and measures thus how well the system finds non-trivial correspondences. According to this definition the recall+ of StringEquiv is equal to 0^3 .

Another measure is the *coherence* of the suggested alignment. An alignment is said to be coherent if the merged ontology containing the original ontologies (in this case AMA and NCI-A) and the alignment is coherent, i.e., does not contain unsatisfiable⁴ concepts.

The data from the Anatomy track is also used in the OAEI Interactive track where a user is simulated using an oracle. In addition to the performance measures above, also the *number of requests to the oracle* is used.

OAEI anatomy data and tasks

In this section we describe the data sets (ontologies and reference alignment) and their histories as well as the tasks in the Anatomy and Interactive tracks of the OAEI, the particular challenges that this track poses to the alignment systems and the evaluation procedure.

Ontologies and reference alignment Ontologies

The Adult Mouse Anatomy ontology (AMA) is a part of the Gene Expression Database⁵ and provides a spatial and functional organization of adult mouse anatomical structures⁶. The National Cancer Institute (NCI) Thesaurus⁷ contains more than 100 000 concepts and covers a broad range of topics in cancer research and clinical care. In the OAEI we use a fragment of the NCI Thesaurus containing information about the human anatomy (NCI-A).

In Table 1 we show the evolution of the ontologies used in the Anatomy track. The 2007 version of AMA contained 2744 concepts and 3 object properties. It contained around 4500 subsumption axioms (is-a relations). NCI-A contained 3304 concepts and 2 object properties. There were around 5500 subsumption axioms. The knowledge representation language used for both ontologies was \mathcal{ALE} . Both ontologies contained a large number of annotation axioms (AMA - ca 3500, NCI-A - ca 15000). Annotation axioms provide additional information such as provenance information (e.g., creator and owner). In the case of AMA and NCI-A these annotation axioms included properties such as hasSynonym, hasRelatedID and hasDefinition.

	AMA	NCI-A	Reference alignment
2007	2744 concepts,	3304 concepts,	1544 equivalence relations
	3 object properties,	2 object properties,	
	ca 4500 subsumption axioms	ca 5500 subsumption axioms	
2008	Same as earlier	Same as earlier	Removed 20 correspondences
2010	Added 12 subsumption axioms	Added 3 subsumption axioms	Weakened 2 correspondences
	Removed 6 subsumption axioms	Removed 3 subsumption axioms	Removed 1 correspondence
		Added 17 disjointness axioms	
2011	Same as earlier	Same as earlier	Added 28 correspondences
			Removed 24 correspondences

Table 1 Evolution of AMA and NCI-A and the reference alignment

The ontologies were changed in 2010. In AMA 12 new subsumption axioms were added and 6 subsumption axioms were removed while in NCI-A 3 subsumption axioms were added and 3 subsumption axioms were deleted. In addition, 17 disjointness axioms were added to the NCI ontology. This required the more expressive knowledge representation language ALC for NCI-A.

Being developed by different teams and with different purposes in mind AMA and NCI-A exhibit different properties with respect to their structure. Table 2 compares the 2016 versions of the ontologies used in the Anatomy track. The ontologies are comparable in number of concepts but exhibit a large difference in terms of maximum

Table 2 Comparison between AMA and NCI-A

	AMA	NCI-A
# of concepts	2744	3304
# of direct subconcepts of owl:Thing	1056	7
Maximum depth of the is-a hierarchy	9	13
# equivalent concepts	0	0
# of inner concepts	483	674
# of leaf concepts	2261	2631
Maximum number of direct subconcepts	129	125
# of concepts with one subconcept	74	125
# of concepts with multiple superconcepts	110	277
Average leaves depth		
(= (sum leaf concepts depth)/ (# leaf concepts)):	3	6
Average depth (= (sum concepts depth)/(# concepts)):	3	6
Average number of subconcepts (only concepts with subconcepts):	5	5
Average number of subconcepts (all concepts):	1	1

and average depth of leaf concepts. The AMA structure is flatter and approximately a third of the concepts are directly under owl:Thing. NCI-A has a deeper organization and the average depth of concepts for NCI-A is twice as large as for AMA. These two ontologies share a large number of lexically similar labels.

Reference alignment

The alignment between AMA and NCI-A was undertaken as part of a project to enable linking data between them. The alignment was developed by using automatic tools as well as a manual approach. As a first step a simple lexical comparison, a preliminary manual comparison by domain experts as well as an approach combining lexical and structural similarity were used [64]. The lexical component in the latter approach uses normalization of terms, exact matching and synonyms from the Unified Medical Language System (UMLS)⁸ Metathesaurus, while the structural component is used as a verification step where only correspondence suggestions which make sense with respect to the structure of the ontologies are retained [6]. The results of the first step were manually validated by domain experts and resulted in 830 correspondences. Further, a number of tools (DAG-OBO-edit [26], Protégé-OWL [124] and COBrA [3]) were selected and used for a further comparative analysis of AMA and NCI-A. It was found that most differences between the ontologies came from design decisions of the hierarchical organization, the coverage of the ontologies and the granularity of the ontologies. Based on this analysis a certain harmonization and extending of the ontologies was performed. This resulted in the versions of the ontologies that were used in the OAEI, and the initial OAEI reference alignment⁹ that contained 1544 equivalence relations (see Table 1).

The reference alignment was modified in 2008 to remove 20 correspondences between concepts which were not part of the ontologies. In 2010, the reference alignment was slightly modified by weakening 2 correspondences (transforming them into subsumption relations) and removing 1 correspondence. The changes were done mostly to produce a coherent alignment as with the pre-2010 versions of the ontologies and the pre-2010 reference alignment the merged ontology containing AMA, NCI-A and the reference alignment was incoherent. The subsumption correspondences were never used in the evaluations. The latest changes in the reference alignment were made in 2011 - 28 correspondences were removed from the reference alignment and 24 new correspondences were added.

In recent years, there have been a number of works, e.g., [5, 64, 71, 97, 98, 102], as well as some personal correspondence¹⁰ which suggested the existence of missing and wrong is-a relations in the ontologies and missing and wrong correspondences in the reference alignment. However, the evaluation of such mistakes requires domain expertise and so far there has not been such an effort after the latest changes in 2011.

Tasks

During the years different tasks were introduced in the track:

- Task 1: Align AMA and NCI-A and optimize F-measure.
- Task 2: Align AMA and NCI-A and optimize F-measure with a focus on precision.
- Task 3: Align AMA and NCI-A and optimize F-measure with a focus on recall.
- Task 4: Given a partial reference alignment consisting of all trivial correspondences and 50 non-trivial correspondences, align AMA and NCI-A and optimize F-measure.
- Interactive track: Using an oracle (which may make mistakes), align AMA and NCI-A and optimize F-measure.

In the definition of F-measure, tasks 1, 4 and the interactive track use $\alpha = 1$, while task 2 uses $\alpha = 5$ and task 3 uses $\alpha = 0.2$.

Task 1 has been used in all editions of the OAEI Anatomy track (2007–2016). Tasks 2 and 3 were part of the track during 2007–2010, while task 4 was included in 2008–2010¹¹. Since 2011 the *coherence* of the suggested alignment is checked. Tasks 1–4 deal mainly with the non-interactive part of an ontology alignment system (part I in Fig. 1).

Since 2015 the data from the Anatomy track is used in the OAEI Interactive track (run since 2013) which aim is to evaluate the influence of user involvement for interactive alignment tools. It is a first¹² step towards an evaluation of part II in Fig. 1. In the track users are represented by an oracle and tools can ask the oracle about the correctness of correspondence suggestions and use this information in the generation of other correspondence suggestions.

Challenges

In the early years the Anatomy track contained the largest ontologies and was therefore the track that evaluated *scalability* of the systems. Nowadays, these ontologies are considered to be medium-sized.

As the two ontologies share a large number of lexically similar labels, string matching-based algorithms do quite well. Therefore, most systems use such algorithms. The challenge is, however, to *combine* these kinds of matchers with other types of matchers to improve the results. Therefore, StringEquiv was used as a baseline matcher to measure the influence of the other types of matchers. Combining matchers in an effective way is not easy and several systems did perform worse than StringEquiv.

As shown in Table 2 the is-a structure of the two ontologies is quite different. One challenge is, therefore, to develop structure-based approaches that can deal with *different is-a structure and granularity*.

The track allows the use of *background information*. Systems need to find appropriate external sources and use them effectively. These external sources may be domain specific or contain general information. The sources may also be incomplete and contain errors.

Task 4 was the only task in any of the OAEI tracks that evaluated the *use of a given partial reference alignment* in the computation of new correspondence suggestions. The partial reference alignment could be used in the preprocessing, computation or filtering components of the systems and new strategies needed to be developed. Task 4 was, however, a difficult task. As the trivial correspondences are given, string-based matching does not give an improvement. Further, given the fact that the partial reference alignment contains only a few non-trivial correspondences, machine learningbased matchers are likely to fail. As the is-a structure of AMA and NCI-A is not complete, structurebased approaches can also not be used to their full potential.

In the Interactive track there are several challenges. The first challenge is to develop strategies for *deciding which correspondence suggestions to show to the oracle*. These questions should be important for the quality of the final alignment. However, there should not be so many questions as to overload the oracle. There should also be not too much *waiting time* between the questions. Then strategies for *using the validation decisions of the oracle* should be developed. This is similar to task 4, but in this case the system has decided which correspondences could be part of the partial reference alignment and additionally, there are also validation decisions about non-correct correspondences. A further challenge in this track is that the systems need to deal with an *oracle that may make mistakes*.

Evaluation procedure

In the period 2007–2010 the full reference alignment was not publicly available and all tests were done blind. The authors of the tools were provided with the ontologies and were asked to produce an alignment which was then sent to the organizers of the track. The organizers would then evaluate and compare the performance of the tools. In 2010 the SEALS platform¹³ was introduced in the evaluation process for the Anatomy track. SEALS provides an evaluation framework where participants register and upload their tools to the portal. While the reference alignment was still not available, the tools could be run through SEALS and the results for the tool would be directly available. The use of SEALS also meant that the organizers could publish certain tests while keeping other tests blind. In addition to receiving the results directly, the fact that the tools were required to be uploaded made it possible to run all tools on a single hardware which made the comparison of run times possible. Since 2011 the reference alignment has been publicly available.

Initially, the authors of the tools could decide in which track to participate, which made it possible to have specialized tools for certain type of task, e.g., matching biomedical ontologies. However, from 2011 all tools are evaluated in all tracks.

Participating systems

In this section we give an overview of the participation in the Anatomy track and discuss the techniques used by the different systems.

Participation

In total *50 different tools* (not including different versions of the tools) have been evaluated from 2007 to 2016 in the Anatomy track. The numbers of participants for specific years is given in Table 3. During 2007–2011 around 10 tools participated each year. During 2012–2016 the number of participants has varied from 20 tools in 2013 to 10 tools in 2015.

Tables 4 and 5 show the participants and the years in which they participated. The table lists only the participations in the Anatomy track. During the years that systems were allowed to choose tracks, some systems may have chosen to participate in Anatomy during some years, and not during other years. The latter are not taken up in the table. Further, we only mark a participation in the case of a successful evaluation, i.e, the system returned results within the for that year predefined time frame.

Half of the systems has participated more than once. The tools with the most participations (6) are Lily and LogMap. Seven tools have participated 4 times, 6 tools 3 times and 10 tools twice. In the recent instances of the track we can observe an increase in tools which participate with different versions, such as

Page 6 of 28

Table 3 Number of participating systems in the OAEI Anatomy	
track during 2007–2016	

Year	Number of distinct tools	Number of tools including different versions				
2007	11	11				
2008	8	9				
2009	10	10				
2010	10	10				
2011	10	11				
2012	14	17				
2013	16	20				
2014	5	10				
2015	11	15				
2016	10	13				

lightweight versions or versions which use background knowledge.

Alignment techniques

For the overview of the systems in this section we used the papers describing the systems in the OAEI parts of the proceedings of the yearly Ontology Matching workshop. In the case we needed some clarifications we have also looked at the papers referenced in the OAEI papers. For the overview of string-based matchers we also used [10]. We note that some of the participants in the earlier years, may have newer versions of the systems that have features that are not discussed in this paper.

In Table 6 we show the different components of the participating systems. All systems implement part I while some also implement part II and allow iterations. Many systems do some kind of *preprocessing*. In most of the cases the preprocessing step deals with *preparing data* for the matchers. In other cases the systems *partition* the ontologies to reduce the search space for the matchers. All systems have a matching component and these are discussed shortly. The combination strategies are usually weighted sum (most common) or maximum-based approaches. Some systems use a more advanced approach where the weights for the weighted sum are selected using a neural network (CIDER-CL, X-SOM, XMAP) or a genetic algorithm (XMAPGen), using the overlap between the results of the different matchers (CroMatcher), or using a clustering algorithm (CSA). Most filtering is performed using a single threshold. SAMBOdtf and X-SOM use a double threshold filtering approach where the correspondences with similarity values between the thresholds are checked with respect to the structure of the ontologies, or are requested to be validated by a user, respectively. Lily uses a maximum entropy approach to calculate a

System	2007	2008	2009	2010	2011	2012	2013	2014	2015	2016
AgreementMaker [14]	[147]		[15]	[13]	[16]					
ALIN [56]										[19]
AML, AML_bk ²⁰¹³ [50, 51]							[49]	[47]	[46]	[48]
Anchor-Flood [143]		[141]	[142]							
AOAS [6, 169]	[168]									
AOT, [NA]										
AOTL								[91]		
AROMA [22]		[23]	[24]		[25]	\checkmark				
ASMOV [77]	[74]	[75]	[76]	[78]						
BLOOMS [NA]				[129]						
CIDER-CL [155]							[53]			
CODI [121]				[122]	[69]	\checkmark				
COMMAND [113]									\checkmark	
CroMatcher [58]									[57]	[59]
CSA [NA]					[154]					
DKP-AOM, [45]										
DKP-AOM-Lite									[43]	[44]
DSSim [114]	[115]	[117]	[116]							
Eff2Match [NA]				[12]						
Falcon-AO[67]	[68]									
FCA_Map[174]										[173]
GeRoMeSuite+SMB [89]				[130]						
GMap [104]									[105]	
GOMMA, [92]										
GOMMA-bk					\checkmark	[55]	\checkmark			
Hertuda [NA]						[65]	\checkmark			
HotMatch [NA]						[21]	\checkmark			
IAMA [NA]							[172]			

Table 4 Participating systems (with different versions) in the OAEI Anatomy track 2007–2016 (part 1)

The references in columns '2007' to '2016' are to the OAEI papers. When no OAEI paper was published about a system, but it participated we use 🗸. The references in the first column may more fully describe the systems. When not available, we used [NA]

suitable threshold. As the Anatomy track focuses on equivalence correspondences, several systems remove correspondence suggestions when a concept appears in more than one suggestion, for instance, by using a stable marriage algorithm. Early debugging approaches check for such things as criss-cross patterns. However, this does not mean that coherent alignments are generated. Later debugging approaches detect incoherence and also compute repairs. Most debugging appears after the generation of an initial alignment. In contrast, CODI avoids incoherence during the matching steps using a rule-based approach.

As different strategies may be differently effective for aligning different kinds of ontologies, Agreement-Maker, GeRoMESuite+SMB and RiMoM introduced recommendation strategies¹⁴ for the settings of the system, such as weights for combination strategies or thresholds for filters.

Tables 7 and 8 provide an overview of the different matching strategies used by the participating systems.¹⁵ For the string matching strategies we show the string measures that are used. For the structurebased strategies, constraint-based strategies and instancebased strategies we only show the occurrence in the systems. The use of auxiliary information is shown in Table 9.

The most commonly used *matching* approaches are the string-based approaches. Several *string similarity metrics* are frequently used, among which Edit-Distance, TF-IDF or Soft TF-IDF, Jaro-Winkler, NGram or QGram,

System	2007	2008	2009	2010	2011	2012	2013	2014	2015	2016
JarvisOM [NA]									\checkmark	
KOSIMap [132]			[131]							
Lily [160, 162]	[158]	[159]	[161]		[156]				[164]	[157]
LogMap, [80, 85]										
LogMapBio ^{2014—2016} ,										
LogMapC ²⁰¹⁴²⁰¹⁵ ,										
LogMapLite ²⁰¹¹²⁰¹⁶					[86]	[82]	[83]	[79]	[84]	[81]
LPHOM [110]										[111]
LYAM++ [152]										[153]
MaasMatch [138]					[134]	[135]	[136]	[137]		
MapSSS [NA]					[8]	\checkmark	[11]			
NBJLM [NA]				[163]						
ODGOMS [NA]							[93]			
Optima+ [33, 151]						[150]				
Prior+ [108, 109]	[107]									
RiMOM [103]	[106]	[170]	[171]							
RSDLWB [NA]								[140]	[139]	
SAMBO, [95, 100]										
SAMBOdtf ²⁰⁰⁸	[149]	[101]								
ServOMap, [27]										
ServOMapL ²⁰¹² ,										
ServOMBI ²⁰¹⁵						[4]	[88]		[90]	
SOBOM [NA]			[165]	[166]						
StringsAuto [10]							[11]			
TaxoMap [63]	[167]	[62]	[60]	[61]						
TOAST [148]						[73]				
WeSeE [NA]						[125]	[126]			
WikiMatch [NA]						[66]	\checkmark			
X-SOM [17]	[18]									
XMap, [29]										
XMapGen ²⁰¹³ ,										
XMapSig ²⁰¹³							[28]	[30]	[31]	[32]
YAM++ [120]						[118]	[119]			

Table 5 Participating systems (with different versions) in the OAEI Anatomy track 2007–2016 (part 2)

The references in columns '2007' to '2016' are to the OAEI papers. When no OAEI paper was published about a system, but it participated we use 🗸. The references in the first column may more fully describe the systems. When not available, we used [NA]

and Jaccard. We do not discuss the different metrics, but refer for definitions to a larger study from 2013 about the use of these kinds of metrics for ontology alignment [10]. That study suggested that for biomedical ontologies, if we are interested in a high precision then edit distance (Levenshtein) is a good choice. When focusing on high recall or high F-measure, we should consider Jaccard, Soft Jaccard, and Soft TF-IDF. Most of the systems participating after 2013 have used one or more of the recommended matchers.

Regarding *structure-based strategies*, the most common approach is *similarity propagation* where the similarity between concepts influences the similarity between their parents/ancestors and between their children/descendants. Several systems use a variant of the *similarity flooding* [112] which is based on the idea that

Systems	Basic processes					
Systems	Preprocessing ^{D/R}	Matching	Combination	Filtering	Debugging	User interaction
AgreementMaker	-	\checkmark	\checkmark	\checkmark	-	√*
ALIN	-	\checkmark	\checkmark	\checkmark	-	\checkmark
AML, AML_bk	D	\checkmark	\checkmark	\checkmark	\checkmark	\checkmark^*
Anchor-Flood	D	\checkmark	\checkmark	\checkmark	-	-
AOAS	-	\checkmark	\checkmark	\checkmark	-	-
AOT, AOTL	-	\checkmark	\checkmark	\checkmark	-	-
AROMA	D	\checkmark	\checkmark	\checkmark	-	-
ASMOV	-	\checkmark	\checkmark	\checkmark	\checkmark	\checkmark
BLOOMS	D	\checkmark	\checkmark	\checkmark	-	-
CIDER-CL	D	\checkmark	\checkmark	\checkmark	-	-
CODI	D	\checkmark	\checkmark	\checkmark	\checkmark	-
COMMAND	-	\checkmark	\checkmark	\checkmark	-	-
CroMatcher	D	\checkmark	\checkmark	\checkmark	-	-
CSA	D	\checkmark	\checkmark	\checkmark	-	-
DKP-AOM, DKP-AOM-Lite	D	\checkmark	\checkmark	\checkmark	\checkmark	-
DSSim	R	\checkmark	\checkmark	\checkmark	-	-
Eff2Match	D	\checkmark	\checkmark	\checkmark	-	-
Falcon-AO	R	\checkmark	\checkmark	\checkmark	-	√ *
FCA-Map	D	\checkmark	-	-	\checkmark	-
GeRoMeSuite+SMB	-	\checkmark	\checkmark	\checkmark	\checkmark	√ *
GMap	-	\checkmark	\checkmark	\checkmark	-	-
GOMMA, GOMMAbk	R	\checkmark	\checkmark	\checkmark	\checkmark	√ (*) ¹
Hertuda	D	\checkmark	-	\checkmark	-	\checkmark
HotMatch	D	\checkmark	\checkmark	\checkmark	-	-
IAMA	D	\checkmark	\checkmark	\checkmark	-	-
JarvisOM	D	\checkmark	\checkmark	\checkmark	-	\checkmark
KOSIMap	D	\checkmark	\checkmark	\checkmark	\checkmark	-
Lily	D	\checkmark	\checkmark	\checkmark	\checkmark	√ *
LogMap, LogMapBio,						
LogMapC, LogMapLite	D,R	\checkmark	\checkmark	\checkmark	\checkmark	√ *
LPHOM	D	\checkmark	\checkmark	\checkmark	-	-
LYAM++	D	\checkmark	-	\checkmark	-	-
MaasMatch	D	\checkmark	\checkmark	\checkmark	-	-
MapSSS	-	\checkmark	\checkmark	\checkmark	-	-
, NBJLM	-	\checkmark	\checkmark	\checkmark	-	-
ODGOMS	D	\checkmark	\checkmark	\checkmark	-	-
Optima+	-	\checkmark	\checkmark	\checkmark	-	-
Prior+	D	\checkmark	\checkmark	\checkmark	-	-
RiMOM	D	\checkmark	\checkmark	\checkmark	-	-
RSDLWB	D	\checkmark	\checkmark	-	-	√ *
SAMBO, SAMBOdtf	-	\checkmark	\checkmark	\checkmark	\checkmark	√ *
ServOMap(L), ServOMBI	D	\checkmark	√	\checkmark	√	\checkmark
SOBOM	-		√	√		

Table 6 Analysis of the components of the participating systems

Custome	Basic processes								
Systems	Preprocessing ^{D/R}	Matching	Combination	Filtering	Debugging	User interaction [*]			
StringsAuto	-	\checkmark	\checkmark	\checkmark	-	-			
ТахоМар	D,R	\checkmark	\checkmark	\checkmark	-	-			
TOAST	-	\checkmark	-	-	-	-			
WeSeE	D	\checkmark	-	\checkmark	-	\checkmark			
WikiMatch	D	\checkmark	-	\checkmark	-	-			
X-SOM	-	\checkmark	\checkmark	\checkmark	\checkmark	-			
XMap, XMAPGen, XMAPSig	-	\checkmark	\checkmark	\checkmark	-	\checkmark			
YAM++	D	\checkmark	\checkmark	\checkmark	\checkmark	-			

Table 6 Analysis of the components of the participating systems (Continued)

D/R D means that the preprocessing is preparing the **d**ata such as collecting and managing/producing (but not just storing) strings from the concept names and descriptions needed for the matchers, and creating hash tables. Also synonyms may be added or an inference engine can be used for enriching the ontology. R means that the search space for the matchers is **r**educed

* The systems with user interaction that are marked with '*' have a user interface

¹ Systems based on GOMMA have a user interface

elements are similar when adjacent elements are similar. Other systems take the structure into account in the representation of concepts.

The *constraint-based approaches* usually take domain restrictions for relations into account when computing similarity values between concepts.

Instance-based matching strategies use instances when computing similarity values between concepts. When instances are not available other data such as documents containing the concept names are sometimes used as if they are instances. As there are no instances given for AMA and NCI-A, although available in several systems, these strategies *are rarely used* in the Anatomy track.

Table 9 shows the use of *auxiliary information* by the participating systems. Several systems use sources in the *biomedical domain* as auxiliary knowledge. Often these sources collected and integrated biomedical information from other sources. Nine tools use UMLS. UMLS contains entities from many well-known vocabularies, such as ICD-10, MeSH, and SNOMED CT. Five tools use Uberon¹⁶ as background knowledge. Uberon is an integrated cross-species ontology that covers anatomical structures in animals. BioPortal¹⁷, a repository with 540 ontologies as well as many alignments, is used by one tool.

Also MeSH¹⁸, a thesaurus used for indexing articles for PubMed, is used by one tool. Two tools use an intermediate ontology, i.e., the Foundational Model of Anatomy (FMA)¹⁹.

Regarding the non-biomedical resources most tools use *WordNet*²⁰, a large lexical database of English. Further, there are a number of systems which use available search tools or knowledge bases. For instance, Google is used in Lily, MapSSS and X-SOM, and Microsoft Bing search in WeSeE. Hotmatch, RiMOM and WikiMatch make use of Wiki-based background knowledge. Apache Lucene, an

information retrieval tool, is used for indexing in JarvisOM, IAMA, ServOMap and YAM++.

Results in the OAEI anatomy track - task 1

In this section we analyze the results from task 1 in the Anatomy track 2007–2016. Given that the ontologies in the track were changed in 2010 we differentiate between results for the evaluations in 2007–2009 and 2010–2016. We have also reanalyzed the alignments produced by the systems in 2010 w.r.t. the latest reference alignment which was released in 2011. The F-measure is around 1 percentage point higher for all the tools in the reanalyzed 2010 version. In 2011 there were two instances of the track. In the results we only consider the results from the second instance²¹ as that one includes the (modified) tools from the first instance in addition to some new tools.

Based on our analysis we discuss trends of the performance of the systems over the years, by looking at the average or mean performances as well as best performances per year. Although different systems participated during different years, this still gives us an idea of the general direction in which the area is moving. Further, we discuss whether systems participating multiple times improve their performance.

Quality of the alignment - precision, recall, F-measure, recall+

Precision, recall, F-measure

The evolution of average precision, recall and F-measure is shown in Figs. 2, 3 and 4 in the form of boxplots²² for the different years. In the first four years the systems had an almost linear increase in average F-measure over the years. During these years, the improvement was more significant with respect to the average precision. The standard deviation has also decreased in these four years.

System	String-based strategies	Structure-based strategies	Constraint-based strategies	Instance-based strategies
AgreementMaker	SubString, Edit-Distance, TF-IDF	√	\checkmark	\checkmark
ALIN	SimMetrics API ^a , WS4J API ^b	\checkmark	-	-
AML	Jaccard, I-Sub	\checkmark	\checkmark	\checkmark
Anchor-Flood	Jaro-Winkler	\checkmark	-	\checkmark
AOAS	Jaro-Winkler	\checkmark	-	-
AOT, AOTL	Edit-Distance, Block-Distance,			
	SLIM-Winkler, Jaro-Winkler,	-	-	-
	Smith-Winkler, Needleman-Wunsch			
AROMA	Jaro-Winkler	\checkmark	\checkmark	-
ASMOV	Edit-Distance	\checkmark	\checkmark	\checkmark
BLOOMS	Jaccard, Exact Match, Lin,	-	-	-
	Jaro-Winkler			
CIDER-CL	Soft TF-IDF, Jaro-Winkler	\checkmark	-	-
CODI	Edit-Distance, Jaro-Winkler, Cosine,			
	Smith-Waterman, Jaccard,	\checkmark	\checkmark	\checkmark
	Overlap coefficient			
COMMAND	UMBC similarity Model	\checkmark	-	-
CroMatcher	N-Gram, TF-IDF	\checkmark	\checkmark	\checkmark
CSA	Edit-Distance, Wu-Palmer, TF-IDF	\checkmark	-	\checkmark
DKP-AOM, DKP-AOM-Lite	SimMetrics API ^a	\checkmark	\checkmark	-
DSSim	Jaccard, Jaro-Winkler	\checkmark	-	-
Eff2Match	Exact Match, TF-IDF	\checkmark	-	-
Falcon-AO	I-Sub, TF-IDF	\checkmark	-	-
FCA-Map	Exact Match	\checkmark	-	-
GeRoMeSuite+SMB	Edit-Distance, Jaro-Winkler,	\checkmark	-	\checkmark
	I-Sub, Soft TF-IDF,			
	SecondString Library ^c			
GMap	Edit-Distance, TF-IDF	\checkmark	-	-
GOMMA, GOMMA-bk	Exact Match, N-gram	\checkmark	-	\checkmark
Hertuda	Damerau-Levenshtein ^d	-	-	-
HotMatch	Damerau-Levenshtein ^d	\checkmark	\checkmark	\checkmark
IAMA	Edit-Distance	-	-	\checkmark

 Table 7 Matching Strategies in the participating systems - 1

^aSimMetrics API is a Java library that includes such string metrics as Jaccard, Jaro-Winkler and N-gram

^bWS4J (WordNet Similarity for Java) is a Java API containing string metrics like Wu-Palmer, Jiang-Conrath and Lin

^cSecondString library is a package containing string metrics such as Edit-Distance, Jaro, TF-IDF

^d Damerau-Levenshtein is a variant of Edit-distance that adds adjacent symbols' transpositions into the distance measures

During 2011–2016, all systems participating in the OAEI were evaluated in all the tracks which caused a decrease in the average F-measure as not all systems were focusing on the Anatomy track, even though the reference alignment was available at that time. In recent years the average precision of the systems was relatively stable while the average recall has experienced a slight drop causing the drop in the average F-measure of the systems.

When considering only the *best performing tool* (end of the top whiskers in the boxplots in Figs. 2, 3 and

4) in each year, we observe that until 2012 there has been *steady increase in performance*. From 2013 the best performing system was AML and its performance in the track has changed very little over the recent years. Similar to the case of average F-measure, *the increase in F-measure is mainly due to improvements in recall*. The precision results of the best systems in the early days of the track are comparable with the precision results of the best performing systems in recent years.

System	String-based strategies	Structure-based strategies	Constraint-based strategies	Instance-based strategies
JarvisOM	Cosine, WuPalmer, Lin, N-gram	-	-	-
KOSIMap	SimMetrics API ^a , Degree of commonality coefficient	\checkmark	\checkmark	-
Lily	Edit-Distance	\checkmark	\checkmark	\checkmark
LogMap	I-Sub	\checkmark	-	\checkmark
LPHOM	I-Sub, Mongue-Elkan,	-	-	-
	3-Gram, Jaccard, Lin			
LYAM++	SOFT TF-IDF, Jaccard	\checkmark	-	-
MaasMatch	Cosine, Edit-Distance, Jaccard,	\checkmark	-	\checkmark
	3-Gram, Longest Common Substring			
MapSSS	Edit-Distance, Choice based on [10]	\checkmark	\checkmark	-
NBJLM	Set of words-level	\checkmark	-	-
ODGOMS	Longest Common Subsequence, SMOA, TF-IDF	\checkmark	-	-
Optima+	Lin, Smith-Waterman,	\checkmark	-	-
	Needleman-Wunsch			
	Inverse Edit-Distance			
Prior+	Edit-Distance	\checkmark	-	-
RiMOM	Edit-Distance, Cosine	\checkmark	-	\checkmark
RSDLWB	Jaccard, Substring	\checkmark	\checkmark	-
SAMBO, SAMBOdtf	Edit-Distance, 3-Gram	\checkmark	-	\checkmark
ServOMap	Edit-Distance,	\checkmark	-	-
	I-Sub, Q-Gram, TF-IDF,			
	Monge-Elkan, Jaccard			
SOBOM	I-Sub	\checkmark	-	-
StringsAuto	Choice based on [10]	-	-	-
ГахоМар	Lin, 3-gram	\checkmark	\checkmark	-
	Degree of commonality coefficient			
TOAST	√ ^b	\checkmark	-	-
WeSeE	Edit-Distance, TF-IDF	-	-	-
WikiMatch	Jaccard	-	-	-
K-SOM	Edit-Distance, Jaro	\checkmark	-	\checkmark
КМар	Edit distance, Jaro-Winkler,	\checkmark	\checkmark	-
	N-gram, Jaccard, Cosine			
YAM++	Tversky ^c , TF-IDF	1	-	\checkmark

Table 8 Matching strategies in the participating systems - 2

^aSimMetrics API is a Java library that include such string metrics as Jaccard, Jaro-Winkler and N-gram

^bNo information found on actual used metrics

^cTversky is a similarity metric on string sets

Recall+

This measure evaluates the ability of a tool to identify nontrivial correspondences. There has been little improvement over the years (Fig. 5). The largest improvement was between 2009 and 2011. However, as with previous measures, there is a drop in 2012 and then the values until 2016 are relatively stable. In 2016 the average recall+ was at similar levels as in 2011 when the maximum average recall+ was achieved. We also note the large range of recall+ values. Some systems do not manage to find any or just a few non-trivial correspondences, while other systems reach a recall+ value of over 0.8.

When considering only the *best performing tool* each year, we can see a *steady increase* until 2012 with the exception of 2009. After 2012 GOMMA (in 2012) and AML (2013–2016) obtained recall+ values around 0.8. The

System	Background knowledge									
Jystern	UMLS	Uberon	BioPortal	MeSH	FMA	WordNet	Other			
AgreementMaker	\checkmark	\checkmark	-	-	-	\checkmark	-			
ALIN	-	-	-	-	-	\checkmark	-			
AML	\checkmark	\checkmark		\checkmark		\checkmark	-			
Anchor-Flood	-	-	-	-	-	\checkmark	-			
AOAS	\checkmark	-	-	-	\checkmark	-	-			
AOT, AOTL	-	-	-	-	-	\checkmark	-			
ASMOV	\checkmark	-	-	-	-	\checkmark	-			
COMMAND	\checkmark	-	-	-	-	\checkmark	-			
CroMatcher	-	\checkmark	-	-	-	\checkmark	-			
CSA	-	-	-	-	-	\checkmark	-			
DKP-AOM	-	-	-	-	-	\checkmark	-			
DSSim	-	-	-	-	-	\checkmark	-			
Eff2Match	-	-	-	-	-	\checkmark	-			
GOMMA	\checkmark	\checkmark	-	-	\checkmark	-	-			
GeRoMeSuite+SMB	-	-	-	-	-	\checkmark	-			
Hotmatch	-	-	-	-	-	-	API lanes ^a , WikiPedia			
							Big Huge Thesaurus ^b			
JarvisOM	-	-	-	-	-	\checkmark	Apache Lucene ^c			
IAMA	-	-	-	-	-	-	Apache Lucene ^c			
Lily	-	-	-	-	-	-	Web search (Google)			
LogMapBio	-	-	\checkmark	-	-	-	-			
LYAM++	-	\checkmark	-	-	-	-	BabelNet ^d			
MaasMatch	-	-	-	-	-	\checkmark	-			
MapSSS	-	-	-	-	-	-	Google			
NBJLM	-	-	-	-	-	\checkmark	-			
Optima+	-	-	-	-	-	\checkmark	-			
RiMOM	\checkmark	-	-	-	-	\checkmark	Wiki Pages			
RSDLWB	_	-	-	-	-	\checkmark	DBpedia ^e			
SAMBO	\checkmark	-	-	_	-	\checkmark	-			
ServOMap	-	-	-	_	-	√	Apache Lucene ^c			
ТахоМар	-	-	-	_	-	√	-			
TOAST	-	-	-	-	-	• •	-			
WeSeE	_	-	-	-	_	-	Microsoft Bing Search			
							JFreeWebSearch ^f			
WikiMatch	_	-	-	-	_	-	WikiPedia			
ХМар	~		-	_	_	-	-			
X-SOM	• -	_	-	_	_	v V	Google			
YAM++						v	Apache Lucene ^c			

Table 9 Use of auxiliary information by the participating systems

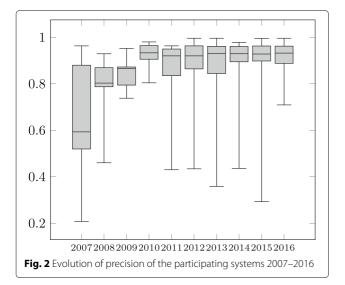
^a API lanes is a tool used for natural language processing and text mining

API lanes is a tool used tool induital language processing and contraining
 ^b Big Huge Thesaurus is a dictionary including synonyms
 ^c Apache Lucene used for indexing is a software library for Information Retrieval
 ^d BabelNet is a multilingual encyclopedic dictionary

^e DBPedia is a database in which all data is extracted from information from Wikipedia

^f JFreeWebSearch is a free library to perform searches on the web

Page 14 of 28



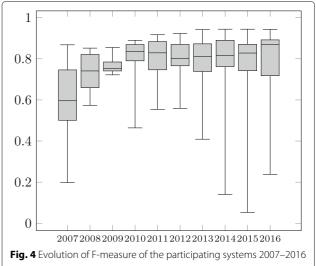
highest recall+ is 0.832 achieved by AML in 2016. This corresponds to around 100 non-trivial correspondences which were not found by AML.

Use of biomedical knowledge

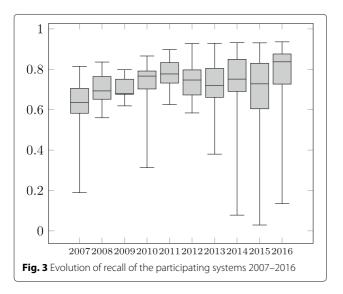
For the systems that participated with a version using biomedical auxiliary sources and a version not using biomedical auxiliary sources, *the F-measure for the one with biomedical auxiliary sources was always higher*. This was often because the biomedical auxiliary source allowed the systems to find many more non-trivial correspondences.

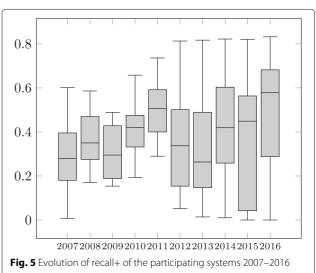
Multiple participation

We have also evaluated the results to check if the systems which participate often improve their results. For this, we evaluated the performance of the 15 systems which



participated at least 3 times in the track. If we only consider the first year and the last year of the participation, all tools except one (ServOMap) show improvements w.r.t. the F-measure. We can see that 7 (Lily, LogMap, AgreementMaker, XMap, CODI, DSSim, GOMMA) systems either improved or achieved the same F-measure as in the their previous participation. There are two systems (AML and MapSSS) which improved or kept the same F-measure in all their participations except the last where the drop of F-measure was less than 0.4 percentage points w.r.t. their best result. Other systems (AROMA, ASMOV, MaasMatch, TaxoMap, ServOMap) have slight fluctuations in their performance over the participating years. This is due to the tweaking of the matching algorithms in some cases to increase recall or in other cases to make the tool perform better in other tracks.





Combining systems

An interesting question may be whether we can combine different systems to obtain better results. Table 10 shows aggregated results in different ways. The rows 'year-all' show the results if we use all systems for a given year. The rows 'year-top 3' show the results if we use the top 3 systems for a given year. In the row 'Union-best' we use the best system for each year and in the row 'Unionall' we aggregate the results for all systems during all years. As expected, when using more systems, the recall and recall+ are always higher and the precision always lower than the recall, recall+ and precision of the best used system. Regarding F-measure, whether there is an improvement or not depends on how much the recall is improved and how much the loss of precision is. In general, the F-measure of the combined systems is lower than the F-measure of the best system of a particular year except when we used the top 3 systems in 2010 and 2011. The 'Union-all' row shows us that there are still some correspondences which were not found by any system.

Rarely found correspondences and most common mistakes

In Table 11 we provide a list of *rarely found correspondences*. There are 8 correspondences which were not identified by any tool in the period 2010–2016. As expected, the majority of these correspondences *cannot be identified by string matchers*.

The *most common mistakes* made by the tools in 2010–2016 are given in Table 12. As expected a large number of these correspondences are due to the fact that labels are

 Table 10 Aggregated results for the period 2010–2016

relatively similar and thus *string matchers would classify these with high confidence*.

For example, Capillary in NCI-A is a parent concept which subsumes different types of capillaries. The correct correspondence would be Blood_Capillary in NCI-A is equivalent to capillary in AMA. A similar issue can be found with gastrointestinal system in MA and Gastrointestinal_System in NCI-A. In addition to these, common mistakes are those when matchers match concepts which should be related via a part-of relation, e.g., Taste_Bud_Cell in NCI-A is a part of taste bud in MA, visceral serous pericardium in MA is a part of Epicardium in NCI-A, and Extraglomerular_Mesangial_Cell in NCI-A is a part of glomerual mesangium in MA. Similarly, in some cases correspondences are related via an equivalence relation when a subsumption relation is more appropriate, e.g., superficial servical vein in MA is a Superficial_Vein in NCI-A, and stomach squamos epithelium in MA is a Squamos_Epithelium in NCI-A. Some of these mistakes might be avoided by combining string matchers with structural matchers which in addition to the label take into account the definition of the concept as well child and parent concepts.

Influence of defects in the ontologies and reference alignment

A closer analysis of the rarely found correspondences in Table 11 shows that there are *a number of correspondences which may be erroneous in the reference alignment*. For example, if we consider *Coccygeal_vertebra* in

Case	Size	Precision	F-measure	Recall	Recall+
2010 - all	2103	0.68	0.791	0.944	0.852
2011 - all	4735	0.311	0.471	0.971	0.923
2012 - all	4114	0.359	0.525	0.975	0.934
2013 - all	4620	0.32	0.482	0.976	0.937
2014 - all	3271	0.448	0.613	0.968	0.914
2015 - all	2421	0.61	0.75	0.974	0.932
2016 - all	2445	0.611	0.754	0.985	0.96
2010 - top 3	1621	0.861	0.889	0.92	0.789
2011 - top 3	1590	0.892	0.913	0.935	0.831
2012 - top 3	1618	0.887	0.916	0.947	0.859
2013 - top 3	1645	0.884	0.921	0.96	0.894
2014 - top 3	1718	0.852	0.905	0.965	0.908
2015 - top 3	1738	0.842	0.899	0.965	0.908
2016 - top 3	1624	0.895	0.926	0.959	0.892
Union - best	1735	0.847	0.904	0.969	0.918
Union - all	10756	0.14	0.246	0.995	0.986

Best values for the different measures in the 'top 3' and 'all' categories are in bold face

Table 11 Correspondences rarely found by systems in the period 2010–2016

Source	Label	Target	Label	
MA_0000793	mammary gland lobule	NCI_C12480	Terminal_Ductal_Lobular_Unit	C
MA_0000868	geniculate thalamic group	NCI_C32673	Geniculate_Body	C
MA_0001069	interpeduncular nucleus	NCI_C12897	Oculomotor_Nucleus	C
MA_0001125	spinal cord ependymal layer	NCI_C41624	Remnants_of_the_Central_Canal_of_the_Spinal_Cord	C
MA_0001627	stomach smooth muscle	NCI_C32657	Gastric_Muscular_Coat	C
MA_0001744	penis foreskin	NCI_C33049	Male_Prepuce	C
MA_0002681	esophagus muscularis mucosa	NCI_C32539	Esophageal_Muscular_Coat	C
MA_0002682	esophagus muscle	NCI_C32540	Esophageal_Muscularis_Mucosa	C
MA_0001420	coccygeal vertebra	NCI_C12696	Соссух	1
MA_0001098	optic chiasma	NCI_C33217	Optic_Commissure	1
MA_0002607	glomerular visceral epithelium	NCI_C33879	Visceral_Layer_of_Bowman_s_Capsule	1
MA_0000449	peritoneal cavity lining	NCI_C12770	Peritoneum	1
MA_0001697	urinary bladder smooth muscle	NCI_C32206	Bladder_Muscular_Coat	1
MA_0000545	male reproductive gland/organ	NCI_C13017	Male_Genital_Organ	1
MA_0002616	kidney interstitium	NCI_C33459	Renal_Interstitial_Tissue	1
MA_0001900	gastrointestinal system mesentery	NCI_C33103	Mesentery	1
MA_0001547	large intestine smooth muscle	NCI_C32927	Large_Intestinal_Muscular_Coat	1
MA_0000332	ileocaecal junction	NCI_C13066	lleocecal_Valve	2
MA_0001559	small intestine smooth muscle	NCI_C33569	Small_Intestinal_Muscular_Coat	2
MA_0001696	urinary bladder serosa	NCI_C32208	Bladder_Serosal_Surface	2
MA_0000889	pallidum	NCI_C12449	Globus_Pallidus	2
MA_0002585	efferent arteriole	NCI_C33457	Renal_Efferent_Vessel	2
MA_0002579	afferent arteriole			2
_ MA_0000183	telencephalon		Supratentorial_Brain	2
MA_0002710	skin muscle	NCI_C32419	Cutaneous_Muscle	3
MA_0001302	lens anterior epithelium	NCI_C32108	Anterior_Surface_of_the_Lens	4
MA_0000778	arrector pili smooth muscle	NCI_C32534	Erector_Muscle_of_the_Hair	4
MA_0001422	cervical vertebra 2	NCI_C32174	Axis_of_the_Vertebra	4
MA_0000231	spinal ganglion	NCI_C12462	Dorsal_Root_Ganglion	2
MA_0000065	capillary	NCI_C32212	Blood_Capillary	4
MA_0002567	corpora quadrigemina	NCI_C33443	Quadrigeminal_Body	4
MA_0001741	prostate gland smooth muscle	NCI_C13100	Prostatic_Muscular_Tissue	4
MA_0001030	trigeminal V sensory nucleus	NCI_C33402	Principal_Sensory_Nucleus_of_the_Trigeminal_Nerve	4
MA_0000814	brain arachnoid matter	NCI_C49331	Cerebral_Arachnoid_Membrane	5
MA_0000013	hemolymphoid system	NCI_C41165	Hematopoietic_and_Lymphatic_System	5
MA_0000665	hindlimb skin	NCI_C12297	Skin_of_the_Lower_Limb_and_Hip	5
MA_0000435	lower respiratory tract	NCI_C33012	Lower_Respiratory_System	5
MA_0001090	accessory XI nerve spinal component	NCI_C12911	Spinal_Accessory_Nerve	5
MA_0001790	right lung hilus	NCI_C49281	Hilar_Area_of_the_Right_Lung	5
MA_0001525	bowel wall	NCI_C49478	Intestinal_Wall_Tissue	5
MA_0000537	pelvic girdle muscle	NCI_C33290	Pelvic_Floor_Muscle	5
MA_0001352	medial cuneiform	NCI_C32840	Internal_Cuneiform_Bone_of_the_Foot	6
MA_0000080	heart myocardium	NCI_C12371	Myocardium	6
MA_0000617	forelimb skin	NCI_C12296	Skin_of_the_Upper_Limb_and_Shoulder	6
MA_0002677	parathyroid gland parenchyma	NCI_C33270	Parathyroid_Gland_Tissue	6
MA_0000763	spleen central arteriole	NCI_C33596	Splenic_Arteriole	6
MA_0000019	visceral organ system	NCI_C28287	Viscera	6
MA_0001354	lateral cuneiform	NCI_C32554	External_Cuneiform_Bone_of_the_Foot	6
MA_0001781	left lung hilus	NCI_C49253	Hilar_Area_of_the_Left_Lung	7
MA_0000953	hippocampus CA4	NCI_C32249	CA4_Field_of_the_Cornu_Ammonis	7

 Table 12 Most common mistakes in the period 2010–2016

Source	Label	Target	Label	
MA_0000065	capillary	NCI_C12685	Capillary	87
MA_0000323	gastrointestinal system	NCI_C12378	Gastrointestinal_System	82
MA_0001996	medial femoral circumflex artery	NCI_C52965	Medial_Circumflex_Artery	66
MA_000003	organ system	NCI_C12919	Organ_System	65
MA_0002054	superior gluteal artery	NCI_C32688	Gluteal_Artery	63
MA_0001073	oculomotor III nucleus	NCI_C12897	Oculomotor_Nucleus	56
MA_0002169	maxillary vein	NCI_C32855	Internal_Maxillary_Vein	56
MA_0002326	intercostales internus	NCI_C32848	Internal_Intercostal_Muscle	54
MA_0001591	taste bud	NCI_C13147	Taste_Bud_Cell	52
MA_0001596	tongue skeletal muscle	NCI_C49301	Tongue_Skeletal_Muscle_Tissue	51
MA_0002740	trigeminal V principal sensory nucleus	NCI_C33402	Principal_Sensory_Nucleus_of_the_Trigeminal_Nerve	50
MA_0002070	ulnar artery palmar branch	NCI_C33826	Ulnar_Artery_Branch	47
 MA_0000484	visceral serous pericardium	NCI_C13164	Epicardium	45
MA_0001006	cerebellum lobule IX	NCI_C12232	Uvula	45
 MA_0001504	symphysis	NCI_C32061	Amphiarthrosis	45
 MA_0002754	neocortex		Cortex	44
MA_0002695	large intestine wall	NCI_C32931	Large_Intestinal_Wall_Tissue	44
 MA_0000998	cerebellum lobule l		Lingula	44
 MA_0001176	intercostal nerve trunk	NCI_C32825	Intercostal_Nerve	41
MA_0002320	iliocostalis thoracis	NCI_C32763	lliocostal_Muscle	40
MA_0001036	dorsal motor nucleus of vagus X nerve	NCI_C32475	Dorsal_Nucleus_of_the_Vagus_Nerve	40
MA_0002474	mouth	NCI_C12421	Oral_Cavity	37
MA_0001693	urinary bladder urothelium	NCI_C13318	Transitional_Epithelium	37
MA_0002132	hepatic portal vein	NCI_C33343	Portal_Vein	36
MA_0002602	extraglomerular mesangium	NCI_C32572	Extraglomerular_Mesangial_Cell	36
MA_0002151	right internal spermatic vein	NCI_C52697	Right_Spermatic_Vein	35
MA_0000341	oral region	NCI_C12421	Oral_Cavity	35
MA_0001720	cuboidal oviduct epithelium	NCI_C32415	Cuboidal_Epithelium	34
MA_0002150	left internal spermatic vein	NCI_C52696	Left_Spermatic_Vein	34
MA_0000162	hair root sheath	NCI_C32711	Hair_Root	33
MA_0001505	joint of girdle	NCI_C32890	Joint_of_the_Pelvic_Girdle	33
MA_0000288	olfactory receptor nerve	NCI_C12633	Olfactory_Receptor_Neuron	33
MA_000288 MA_0002677		NCI_C48257	Parathyroid_Gland_Parenchymal_Cell	33
MA_0001611	parathyroid gland parenchyma stomach squamous epithelium	NCI_C12848	Squamous_Epithelium	32
MA_0002058		NCI C52734		32
MA_00002038 MA_0000812	sural artery	—	External_Sural_Artery	
_	brain marginal zone	NCI_C49767	Marginal_Zone Stratum_Granulosum	31 31
MA_0001460	ovary stratum granulosum	NCI_C33627		
MA_0002033	pulmonary trunk	NCI_C12774	Pulmonary_Artery	30
MA_0000166	smooth muscle	NCI_C12437	Smooth_Muscle_Tissue	30
MA_0002225	superficial cervical vein	NCI_C33666	Superficial_Vein	29
MA_0000259	auricle	NCI_C12292	External_Ear	29
MA_0001984	internal thoracic artery	NCI_C52941	Internal_Mammary_Artery	29
MA_0002606	glomerular mesangium	NCI_C32685	Glomerular_Mesangial_Cell	28
MA_0002749	spinal cord dorsal column	NCI_C33588	Spinal_Cord_Column	28
MA_0000579	cranial/facial muscle	NCI_C13073	Facial_Muscle	28
MA_0001245	corneal stroma	NCI_C33652	Substantia_Propria	28
MA_0002433	anatomic region	NCI_C12680	Body_Region	28
MA_0002149	internal spermatic vein	NCI_C53050	Spermatic_Vein	27
MA_0002111	ductus venosus	NCI_C32611	Fissure_of_the_Ductus_Venosus	27
MA_0001454	vertebra neural canal	NCI_C33869	Vertebral_Canal	27

NCI-A and *coccyx* in MA, a more obvious relation would be a part-of relation, as coccygeal vetebrae are only a part of coccyx which is formed from five fused or separate coccygeal vertrebae. Similarly, *Prostatic_Muscular_Tissue* in NCI-A can be seen as a part of prostate gland smooth muscle.

Further, there are correspondences which introduce equivalences in the ontologies which might not be correct. For example, correspondences esophagus muscu*laris* $mucosa \equiv Esophageal_Muscular_Coat$, esophagus $muscle \equiv Esophageal_Muscularis_Mucosa$ and esophagusmuscularis mucosa \equiv Esophageal_Muscularis_Mucosa from the reference alignment will make Esophageal_ Muscularis_Mucosa equivalent to Esophageal_Muscular_ -Coat in NCI-A and esophagus muscle equivalent to esophagus muscularis mucosa in AMA. Similarly, correspondence *pallidum* \equiv *Globus_pallidus* together with the correspondence globus pallidus \equiv Globus pallidus from the reference alignment would imply that globus pal*lidum* is equivalent to *pallidum* in AMA while they are currently related via a part of relation. Another example is the correspondence between heart myocardium and Myocardium which together with the correspondence between myocardium and Myocardium from the reference alignment would make heart myocardium and myocardium (its superconcept) equivalent in AMA.

In some cases there are correspondences whose concepts have a different cross-reference in the Uberon ontology. For example, for the correspondence penis foreskin and Male_Prepuce according to the Uberon ontology prepuce in AMA should be equivalent to Male_Prepuce. NCI-A does differentiate between male and female prepuce but prepuce in AMA is defined as a part of male reproductive system and as such is a better candidate for the correspondence. This also implies that the correspondence between prepuce in AMA and Prepuce in NCI-A from the reference alignment is incorrect as Prepuce in NCI-A is a superconcept of *male prepuce* and *female prepuce*. Another example is the correspondence between *interpe*duncular nucleus and Oculomotor_Nucleus. According to the Uberon ontology, the correspondence between oculomotor III nucleus and Oculomotor_Nucleus is more appropriate.

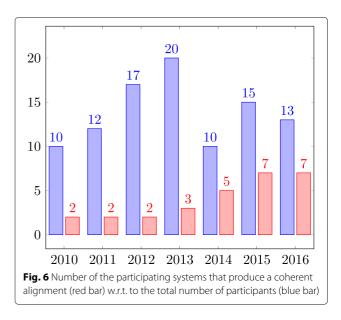
There are also a number of missing correspondences in the reference alignment. For example, *intercostales internus* should be equivalent to *Internal_Intercostal_Muscle*. An argument for this is also that the correspondence between the parents of these concepts is a part of the reference alignment as well as the correspondence between *intercostales externus* and *External_Intercostal_Muscle*. Similarly, *internal thoracic artery* is a synonym of *Internal_Mammary_Artery* and as such should be part of the reference alignment. The concepts in this correspondence reference the same concept in the Uberon ontology which can be an argument for inclusion to the reference alignment. We have also conducted an analysis of other cross-references in Uberon and have identified that there are in total 62 correspondences whose concepts cross-reference a concept in Uberon and which are not in the reference alignment. However, domain knowledge is needed to identify if these are actually missing in the reference alignment or are mistakes in the Uberon ontology. In Table 12 correspondences which have cross-reference in Uberon are relations between: oculomotor III nucleus and Oculomotor_Nucleus, maxillary vein and Internal_Maxillary_Vein, trigeminal V principal sensory nucleus and Principal_Sensory_Nucleus_of_the_Trigeminal_Nerve, dorsal motor nucleus of vagus X nerve and Dorsal_ *Nucleus_of_the_Vagus_Nerve* and finally *internal thoracic* artery and Internal_Mammary_Artery.

Quality of the alignment - coherence

The changes in the reference alignment and ontologies in 2010 and 2011 which made the merged ontology coherent, made it possible to test the *coherence* of the produced alignments. The coherence of generated alignments (Fig. 6) was evaluated for the first time in 2011 when only 3 tools produced a coherent alignment. In 2012, 2 systems out of 17 produced a coherent alignment and in 2013 only 3 out of 20. In the period 2014–2016 *around half of the systems produced a coherent alignment*.

Run times

The run times have been evaluated in all years except in 2010. In the first few years of the track run times were reported by the participants directly which meant that the



run times were not fully comparable because of the differences in the hardware. In 2013-2016 the same hardware was used so the run times are directly comparable.

Before 2011, when systems were tested on only preferred tracks, we can observe significant improvements in run times (Fig. 7). In the first instance of the track the median time was around 4.5 h, where the longest run time was 4 days (Lily). The fastest system in 2007 was Falcon-OA with 12 m. In 2008 the median run time was around 25 m with 17 h for the slowest system (SAMBO) and 1 m for the fastest system (Anchor-Flood). The fastest system in 2009 was AROMA with a run time of 1 m and the slowest was Lily with 99 m. The median run time was around 11 m.

ous. In 2011 the median run time was around 9 m. Again there were a number of systems with extremes such as MaasMatch with around 7 h. The following three years the median run times have continued decreasing with medians of 5, 3.5 and 0.6 m, respectively. However, in the last two years, 2015 and 2016, there has been an increase in median run times. In 2015 the median run time was 3.61 m while in 2016 the median was 5.1 m.

Quality of the alignment versus run times

We have analyzed the performance results and *do not* observe any correlation between the run times of the tools and the quality of the alignments they produce.

Results in the OAEI anatomy track - task 2 and 3

During the four years (2007-2010) that tasks 2 and 3 were organized, in general, the systems could be optimized with a focus on precision and recall. In all cases an improvement in precision led to a drop in recall, and vice versa.

Most systems use different thresholds for the filtering step in the alignment to optimize with a focus on precision

From 2011 and on the trend in run times is not as obvi-

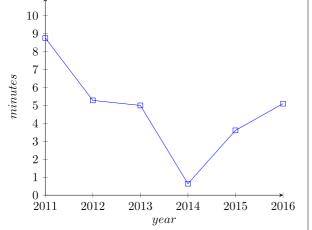


Fig. 7 Evolution of run-times (medians) in the period 2011–2016

(higher threshold) or recall (lower threshold), respectively. Some systems use additional heuristics. e.g., a more flexible matching approach to increase recall, or a more strict approach to increase precision.

Results in the OAEI anatomy track - task 4

In this task a partial reference alignment consisting of all trivial correspondences and circa 50 non-trivial correspondences, is given and AMA and NCI-A should be aligned focusing on optimizing the F-measure. The aim is to compare different approaches that can take given correspondences into account and evaluate whether they can improve the quality of the alignments using this information.

During the three years this track was organized eight²³ systems participated: ASMOV (2008-2010), RiMOM (2008), SAMBO (2008), SAMBOdtf (2008), Anchor-Flood (2009), AgreementMaker (2009–2010), TaxoMap (2009) and CODI (2010).

All participants except CODI managed an improvement in precision (up to circa 3 percentage points), while CODI had a very small decrease. This is natural as most systems used the partial reference alignment to remove incorrect correspondences. Only SAMBO, SAMBOdtf, Anchor-Flood and CODI showed an increase in recall. As all non-trivial correspondences are given in the partial reference alignment, an increase in recall means that new non-trivial correspondences were found. The increase or decrease in F-measure is small for all systems.

As the track organizers in 2008–2010 observed²⁴ and as we have noted in the "Challenges" section, task 4 is actually hard. The non-trivial correspondences are easily found by string matching algorithms. As the partial reference alignment contains those but only a few non-trivial correspondences, machine learning-based matchers are likely to fail. Further, as shown in [96], the is-a structure of AMA and NCI-A is not complete and thus structurebased approaches can also not be used to their full potential. It is thus not easy to improve the results given the used partial reference alignment. Although the task was run for only three years, it has inspired other work. For instance, a deeper study on the use of partial alignments in ontology alignment inspired by task 4 is found in [96]. The task has also inspired work on completion and debugging of ontologies, e.g., [97].

Results in the OAEI interactive track - anatomy

In the Interactive track user interactions are simulated using an oracle in the SEALS client. An interactive matching system can present one or a collection of correspondences to the oracle, which will tell the system whether the correspondences are correct or wrong. To simulate the possibility of user errors, the oracle can be set to reply with a given error probability (randomly, from

a uniform distribution). Systems were evaluated with four different error rates: 0.0 (perfect oracle), 0.1, 0.2, and 0.3.

In the two years that the Anatomy data set was used six systems participated: AML (2015–2016), LogMap (2015–2016), JarvisOM (2015), ServOMBI (2015), ALIN (2016) and XMap (2016). Not all of these systems have user interfaces, but they all implement an interface to communicate with the oracle.

The different systems use different strategies for using the oracle. AML, LogMap and XMap request feedback on selected mapping suggestions and filter correspondence suggestions based on oracle validations. LogMap interacts with the oracle to decide on correspondence suggestions which are not clear-cut cases. AML employs a query limit and other strategies to minimize interactions with the oracle. XMap asks mainly information regarding true negatives. ServOMBI asks the oracle to validate all of its correspondence suggestions and uses the validations and a stable marriage algorithm to decide on the final alignment. Also ALIN asks the oracle to validate its correspondence suggestions and uses the validations to remove suggestions in conflict with suggestions validated to be correct. Further, new suggestions may be added related to relationships in correct suggestions. JarvisOM is based on an active learning strategy known as query-by-committee. At every iteration JarvisOM asks the oracle for pairs of entities that have the highest disagreement between committee members and lower average Euclidean distance, and at the last iteration, the classifiers committee is used to generate the alignment.

The different strategies influence the number of requests to the oracle. As ServOMBI requests all suggested correspondences to be validated it always requested 1130 interactions. ALIN requested up to 800 interactions. LogMap checked difficult cases and had up to 650 interactions. AML has strategies for reducing interactions and requested 300 interactions. XMap and JarvisOM have very specific strategies. XMap had always 35 interactions, while JarvisOM up to 10.

The *F-measure of the systems always improves when interacting with a perfect oracle* compared to no interaction. For most systems there is a raise in precision with similar or slightly lower recall, but ALIN and JarvisOM obtained a large raise in recall.

Although the systems' F-measures become lower when the oracle is making mistakes, there are still benefits from the interaction. For several of the systems the *F-measure is still higher when interacting with an oracle that makes mistakes* than when not interacting at all. Another benefit is, for instance, for ALIN which detects only trivial correspondences in the non-interactive version while using interaction it also detected some non-trivial correspondences. As expected, systems that rely more heavily on interaction are also more influenced by the quality of the oracle.

Regarding the number of unsatisfiable concepts resulting from the alignments we observe some expected variations as the error increases. We note that, with interaction, the alignments produced by the systems are typically larger than without interaction, which makes the repair process harder. The introduction of oracle errors complicates the process further.

Two models for system response times, Shneiderman and Seow, are frequently used in the literature [20]. The request intervals for AML, LogMap and XMap stay under 3 ms for all data sets. ALIN's request intervals are around 160 ms. ServOMBI often has a request interval around 10 ms, but also has intervals of circa 1 s. JarvisOM's request intervals become larger for error rates 0.2 and 0.3 with about half of the requests taking above 1.5 s. These *response times are acceptable* with respect to the models for system response times.

Conclusion

We summarize the lessons learned and give possible changes for the future instantiations of the track.

Summary of observations

On average 10 to 15 systems participated in the Anatomy track with 2013 the top year regarding participation. About half of the tools have participated more than once. Of the 15 systems that participated at least three times almost all systems improved their performance over the years in terms of quality of the alignment.

Many systems implement a preprocessing step. In most systems this step deals with data preparation, while in some systems the step (also) deals with the reduction of the search space for the matchers. The latter is a way for dealing with the *scalability challenge*. The most common combination approach is using weighted sum and the most common filtering approach is using a threshold.

Most systems implement multiple matching strategies and deal with the *combination challenge*. All systems use string-based strategies, although not always the recommendations from [10]. Most systems implement structure-based strategies, often a form of similarity propagation or similarity flooding. Some systems implement constraint-based strategies often based on the domains of relations. Instance-based approaches are not often used in the Anatomy track. About half of the systems deal with the *background information challenge*. The most often used resource is WordNet. Regarding the use of biomedical background knowledge, UMLS is the most used resource. Uberon, BioPortal, MeSH and FMA are used sometimes, mostly by systems focusing on the biomedical tracks in the OAEI. The biomedical auxiliary sources allowed the systems to find more non-trivial correspondences.

More and more systems check the coherence of the proposed alignment and implement a repair strategy.

The quality of the alignment has increased for the best performing systems since the beginning of the track. The improvements in F-measure are usually due to an improvement in recall. The best early systems had a level of precision similar to the best newer systems.

Many of the most commonly found correspondences as well as many of the most common mistakes are correspondences that are easily found by string matchers. Some of the correspondences in the reference alignment may, however, be wrong.

There is a wide spread in run times for the systems. Some systems do not *scale* well. We did not observe any correlation between the run times of the systems and the quality of the alignments they generate.

Given a *partial reference alignment* most systems used it to remove incorrect correspondences. The task that dealt with this challenge ran only for 3 years. A variant of this challenge is now included in the Interactive track.

The Interactive track has not run so often yet and only a few systems participated in the track. Therefore, the solutions to the *user interaction challenges* are diverse. In the current solutions interacting with a perfect oracle always improves the quality of the proposed alignment. Even when the oracle makes mistakes, there are still benefits from the interaction. The waiting times between questions to the oracle are acceptable and according to accepted interaction models.

Possible future directions

One possible change is to update the ontologies and the reference alignment. There are newer versions of the ontologies and the alignments which could be used (e.g., [64]). Further, we know about mistakes in the ontologies and the reference alignment which should be repaired. For this we will need the help of domain experts, preferably the maintainers of the ontologies. A disadvantage is, however, that we cannot compare the results of the systems historically.

A further possible direction is to evaluate how systems deal with defects. Given ontologies and a reference alignment with defects, systems need to detect and repair these defects. Many systems that do repairing focus on obtaining a coherent alignment, and for this purpose may actually remove correct correspondences [128]. Strategies beyond producing coherent alignments need to be developed.

An interesting extension of the track may be to introduce different types of alignment relations in addition to equivalence. For instance, we may want systems to find subsumption relationships [146] well as part-of relationships which are important in anatomy ontologies. From an organizational point of view the main challenge will be to define the reference alignment. In addition to finding the correct correspondences, we also need to take into account how to deal with derivable correspondences in the computation of the evaluation measures. Regarding subsumption, traditional precision and recall may not be easily used, but we may need to use some variants of semantic precision and recall, e.g., [36, 52]. Regarding part-of, there are different kinds of partitive relations and the interaction with subsumption is not always straightforward [94].

Also when dealing with interactive matching, other evaluation measures may be used as in [127, 133]. Further, current evaluations focus on performance on the whole ontologies, but do not allow for comparing alignments of specific parts of ontologies, or for comparing alignments to the reference alignment at the detailed level of concepts and relations. Therefore, we could partition the ontologies into regions and evaluate on a more detailed level in order to gain a better understanding of the strengths and weaknesses of the systems²⁵.

Although the OAEI requires a specific structure for the system papers in the proceedings of the Ontology Matching workshop, for some systems it was not easy to find details about the used strategies. Therefore, when possible, we may want to require a better description of the used strategies based on the different components in the ontology alignment systems.

Endnotes

¹The proceedings for the Ontology Matching workshop since 2006 are available via http://ceur-ws.org/ (volumes 225, 304, 431, 551, 689, 814, 946, 1111, 1317, 1545, 1766). The summary papers are titled 'Results of the Ontology Alignment Evaluation Initiative X' with X the year of the workshop [1, 2, 7, 9, 34, 37–40, 54]. We made sure that the redundancy between this paper and the summary papers is minimal and when there is redundancy the data is used in a different way than in the summary papers.

²We note that for the reader who only wants an overview of the lessons learned and most common observations that we have summarized these lessons in "Conclusion" - "Summary of observations" Section and also *highlighted* the relevant words and sentences in the other sections.

³ The precision of StringEquiv (2016) is 0.997, its recall 0.622 and its F-measure (with $\alpha = 1$) 0.766.

⁴An unsatisfiable concept is a concept to which no instance can belong. Its interpretation in model-based semantics is the empty set.

⁵ informatics.jax.org/expression.shtml

⁶ informatics.jax.org/searches/AMA_form.shtml

⁷ ncit.nci.nih.gov/ncitbrowser/

⁸ https://www.nlm.nih.gov/research/umls/

⁹Provided by Martin Ringwald and Terry Hayamizu. See [64] for an overview of the mapping project including the development of the initial OAEI reference alignment as well as some further changes of which some are used in OAEI.

¹⁰ Thanks to Daniel Faria and Chris Mungall.

¹¹ It was also included in 2011 but only one system implemented the necessary interface.

¹² Although there are many issues related to user involvement [35, 72], currently only the influence of the validation of correspondences is taken into account in this track.

¹³ http://www.seals-project.eu/

¹⁴ A system that implements and evaluates several recommendation strategies can be found in [95].

¹⁵ We note that not all presented strategies are always used in the Anatomy track.

¹⁶ http://uberon.github.io/

¹⁷ http://bioportal.bioontology.org/

¹⁸ https://www.nlm.nih.gov/mesh/

¹⁹ http://sig.biostr.washington.edu/projects/fm/

AboutFM.html

²⁰ https://wordnet.princeton.edu/

²¹ On the OAEI web pages the second instance is called 2011.5, but in this paper we denote it as the '2011 version' of the track.

²² The bottom and top of the box (grey area) are the first and third quartiles. The band inside the box is the second quartile (the median). The ends of the whiskers represent the minimum and maximum of all of the data.

²³ Although the task was not run anymore, TOAST presented results in their 2012 OAEI paper.

²⁴ http://oaei.ontologymatching.org/2009/results/ anatomy/

²⁵ From 2017 the track organizers have the possibility to use an interactive system for visual exploration of ontology alignments [70].

Acknowledgments

The OAEI Anatomy track until 2016 has been organized by Heiner Stuckenschmidt (2005–2011), Christian Meilicke (2007–2012), Dominique Ritze

(2012), Zlatan Dragisic (2013–2016), Valentina Ivanova (2013–2016), Patrick Lambrix (2013–2016) and Huanyu Li (2016). The OAEI Interactive track in the two years until 2016 that the Anatomy data set was used, was organized by Zlatan Dragisic (2015–2016), Daniel Faria (2015–2016), Valentina Ivanova (2015–2016), Ernesto Jimenez-Ruiz (2015–2016), Patrick Lambrix (2015–2016), Catia Pesquita (2015–2016) and Huanyu Li (2016).

Funding

This work has been supported by the Swedish e-Science Research Centre (SeRC), the Swedish national graduate school in computer science (CUGS) and the EU project VALCRI (FP7-IP-608142).

Availability of data and materials

The Anatomy data set and results of the participating systems are available from http://oaei.ontologymatching.org.

Authors' contributions

All authors contributed to the research and the manuscript. All authors read and approved the manuscript.

Ethics approval and consent to participate

Not applicable.

Consent for publication

Not applicable.

Competing interests The authors declare that they have no competing interests.

Publisher's Note

Springer Nature remains neutral with regard to jurisdictional claims in published maps and institutional affiliations.

Received: 4 March 2017 Accepted: 27 October 2017 Published online: 04 December 2017

References

- Achichi M, Cheatham M, Dragisic Z, Euzenat J, Faria D, Ferrara A, Flouris G, Fundulaki I, Harrow I, Ivanova V, Jiménez-Ruiz E, Kuss E, Lambrix P, Leopold H, Li H, Meilicke C, Montanelli S, Pesquita C, Saveta T, Shvaiko P, Splendiani A, Stuckenschmidt H, Todorov K, Trojahn C, Zamazal O. Results of the ontology alignment evaluation initiative 2016. In: Shvaiko P, Euzenat J, Jiménez-Ruiz E, Cheatham M, Hassanzadeh O, Ichise R, editors. Proceedings of the 11th International Workshop on Ontology Matching, volume 1766 of CEUR Workshop Proceedings. 2016. p. 73–129.
- Aguirre JL, Eckert K, Euzenat J, Ferrara A, van Hage WR, Hollink L, Meilicke C, Nikolov A, Ritze D, Scharffe F, Shvaiko P, Sváb-Zamazal O, Trojahn C, Jiménez-Ruiz E, Cuenca Grau B, Zapilko B. Results of the ontology alignment evaluation initiative 2012. In: Shvaiko P, Euzenat J, Kementsietsidis A, Mao M, Noy N, Stuckenschmidt H, editors. Proceedings of the 7th International Workshop on Ontology Matching, volume 946 of CEUR Workshop Proceedings. 2012. p. 73–115.
- Aitken S, Korf R, Webber B, Bard J. Cobra: a bio-ontology editor. Bioinformatics. 2005;21(6):825–6. doi:10.1093/bioinformatics/bti097.
- Ba M, Diallo G. Servomap and servomap-It results for oaei 2012. In: Shvaiko P, Euzenat J, Kementsietsidis A, Mao M, Noy N, Stuckenschmidt H, editors. Proceedings of the 7th International Workshop on Ontology Matching, volume 946 of CEUR Workshop Proceedings. 2012. p. 197–204.
- Beisswanger E, Hahn U. Towards valid and reusable reference alignments - ten basic quality checks for ontology alignments and their application to three different reference data sets. J Biomed Semant. 2012;3(Suppl 1):S4:1–S4:14. doi:10.1186/2041-1480-3-S1-S4.
- Bodenreider O, Hayamizu TF, Ringwald M, Coronado SD, Zhang S. Of mice and men: Aligning mouse and human anatomies. In: AMIA Annual Symposium Proceedings. 2005. p. 61–5.
- Caracciolo C, Euzenat J, Hollink L, Ichise R, Isaac A, Malaisé V, Meilicke C, Pane J, Shvaiko P, Stuckenschmidt H, Sváb-Zamazal O, Svátek V. Results of the ontology alignment evaluation initiative 2008. In: Shvaiko P, Euzenat J, Giunchiglia F, Stuckenschmidt H, editors. Proceedings of the 3rd International

Workshop on Ontology Matching, volume 431 of CEUR Workshop Proceedings. 2008. p. 73–119.

- Cheatham M. Mapsss results for oaei 2011. In: Shvaiko P, Euzenat J, Heath T, Quix C, Mao M, Cruz I, editors. Proceedings of the 6th International Workshop on Ontology Matching, volume 814 of CEUR Workshop Proceedings. 2011. p. 184–9.
- Cheatham M, Dragisic Z, Euzenat J, Faria D, Ferrara A, Flouris G, Fundulaki I, Granada R, Ivanova V, Jiménez-Ruiz E, Lambrix P, Montanelli S, Pesquita C, Saveta T, Shvaiko P, Solimando A, Trojahn C, Zamazal O. Results of the ontology alignment evaluation initiative 2015. In: Shvaiko P, Euzenat J, Jiménez-Ruiz E, Cheatham M, Hassanzadeh O, editors. Proceedings of the 10th International Workshop on Ontology Matching, volume 1545 of CEUR Workshop Proceedings. 2015. p. 60–115.
- Cheatham M, Hitzler P. String similarity metrics for ontology alignment. In: Alani H, Kagal L, Fokoue A, Groth P, Biemann C, Parreira JX, Aroyo L, Noy N, Welty C, Janowicz K, editors. The Semantic Web - ISWC 2013, 12th International Semantic Web Conference, Sydney, NSW, Australia, October 21-25, 2013, Proceedings, Part II, volume 8219 of Lecture Notes in Computer Science. Springer. 2013. p. 294–309. doi:10.1007/978-3-642-41338-4_19.
- Cheatham M, Hitzler P. Stringsauto and mapsss results for oaei 2013. In: Shvaiko P, Euzenat J, Srinivas K, Mao M, Jiménez-Ruiz E, editors. Proceedings of the 8th International Workshop on Ontology Matching, volume 1111 of CEUR Workshop Proceedings. 2013. p. 146–52.
- Chua WWK, Kim J-J. Eff2match results for oaei 2010. In: Shvaiko P, Euzenat J, Giunchiglia F, Stuckenschmidt H, Mao M, Cruz I, editors. Proceedings of the 5th International Workshop on Ontology Matching, volume 689 of CEUR Workshop Proceedings. 2010. p. 150–7.
- Cruz I, Stroe C, Caci M, Caimi F, Palmonari M, Antonelli FP, Keles UC. Using agreementmaker to align ontologies for oaei 2010. In: Shvaiko P, Euzenat J, Giunchiglia F, Stuckenschmidt H, Mao M, Cruz I, editors. Proceedings of the 5th International Workshop on Ontology Matching, volume 689 of CEUR Workshop Proceedings. 2010. p. 118–25.
- Cruz IF, Antonelli FP, Stroe C. Agreementmaker: efficient matching for large real-world schemas and ontologies. Proc VLDB Endowment. 2009;2(2):1586–9.
- Cruz IF, Antonelli FP, Stroe C, Keles UC, Maduko A. Using agreement maker to align ontologies for oaei 2009: overview, results, and outlook. In: Shvaiko P, Euzenat J, Giunchiglia F, Stuckenschmidt H, Noy N, Rosenthal A, editors. Proceedings of the 4th International Workshop on Ontology Matching, volume 551 of CEUR Workshop Proceedings. 2009. p. 135–46.
- Cruz IF, Stroe C, Caimi F, Fabiani A, Pesquita C, Couto FM, Palmonari M. Using agreementmaker to align ontologies for oaei 2011. In: Shvaiko P, Euzenat J, Heath T, Quix C, Mao M, Cruz I, editors. Proceedings of the 6th International Workshop on Ontology Matching, volume 814 of CEUR Workshop Proceedings. 2011. p. 114–21.
- Curino C, Orsi G, Tanca L. X-SOM: A flexible ontology mapper. In: 18th International Workshop on Database and Expert Systems Applications. 2007. p. 424–428. doi:10.1109/DEXA.2007.16.
- Curino C, Orsi G, Tanca L. X-som results for oaei 2007. In: Shvaikot P, Euzenat J, Giunchiglia F, He B, editors. Proceedings of the 2nd International Workshop on Ontology Matching, volume 304 of CEUR Workshop Proceedings. 2007. p. 276–85.
- da Silva J, Baiao F, Revoredo K. Alin results for oaei 2016. In: Shvaiko P, Euzenat J, Jiménez-Ruiz E, Cheatham M, Hassanzadeh O, Ichise R, editors. Proceedings of the 11th International Workshop on Ontology Matching, volume 1766 of CEUR Workshop Proceedings. 2016. p. 130–7.
- 20. Dabrowski J, Munson EV. 40 years of searching for the best computer system response time. Interact Comput. 2011;23(5):555–64. doi:10.1016/j.intcom.2011.05.008.
- Dang TT, Gabriel A, Hertling S, Roskosch P, Wlotzka M, Zilke JR, Janssen F, Paulheim H. Hotmatch results for oeai 2012. In: Shvaiko P, Euzenat J, Kementsietsidis A, Mao M, Noy N, Stuckenschmidt H, editors. Proceedings of the 7th International Workshop on Ontology Matching, volume 946 of CEUR Workshop Proceedings. 2012. p. 145–51.
- 22. David J. Association rule ontology matching approach. Int J Semantic Web Inf Syst. 2007;3(2):27–49. doi:10.4018/jswis.2007.040102.
- 23. David J. Ároma results for oaei 2008. In: Shvaiko P, Euzenat J, Giunchiglia F, Stuckenschmidt H, editors. Proceedings of the 3rd

International Workshop on Ontology Matching, volume 431 of CEUR Workshop Proceedings. 2008. p. 128–31.

- David J. Aroma results for oaei 2009. In: Shvaiko P, Euzenat J, Giunchiglia F, Stuckenschmidt H, Noy N, Rosenthal A, editors. Proceedings of the 4th International Workshop on Ontology Matching, volume 551 of CEUR Workshop Proceedings. 2009. p. 147–51.
- David J. Aroma results for oaei 2011. In: Shvaiko P, Euzenat J, Heath T, Quix C, Mao M, Cruz I, editors. Proceedings of the 6th International Workshop on Ontology Matching, volume 814 of CEUR Workshop Proceedings. 2011. p. 122–5.
- Day-Richter J, Harris MA, Haendel M. Gene Ontology OBO-Edit Working Group, Lewis S. Obo-edit – an ontology editor for biologists. Bioinformatics. 2007;23(16):2198–200. doi:10.1093/bioinformatics/btm112.
- 27. Diallo G. An effective method of large scale ontology matching. J Biomed Semant. 5:44:1–44:19. 2006;5(44). doi:10.1186/2041-1480-5-44.
- Djeddi WE, Khadir MT. Xmapgen and xmapsig results for oaei 2013. In: Shvaiko P, Euzenat J, Srinivas K, Mao M, Jiménez-Ruiz E, editors. Proceedings of the 8th International Workshop on Ontology Matching, volume 1111 of CEUR Workshop Proceedings. 2013. p. 203–10.
- Djeddi WE, Khadir MT. A novel approach using context-based measure for matching large scale ontologies. In: Bellatreche L, Mohania MK, editors. Proceedings of the 16th International Conference on Data Warehousing and Knowledge Discovery, volume 8646 of Lecture Notes in Computer Science. Springer. 2014. p. 320–31. doi:10.1007/978-3-319-10160-6_29.
- Djeddi WE, Khadir MT. Xmap++: results for oaei 2014. In: Shvaiko P, Euzenat J, Mao M, Jiménez-Ruiz E, Li J, Ngonga A, editors. Proceedings of the 9th International Workshop on Ontology Matching, volume 1317 of CEUR Workshop Proceedings. 2014. p. 163–9.
- Djeddi WE, Khadir MT, Yahia SB. Xmap: results for oaei 2015. In: Shvaiko P, Euzenat J, Jiménez-Ruiz E, Cheatham M, Hassanzadeh O, editors. Proceedings of the 10th International Workshop on Ontology Matching, volume 1545 of CEUR Workshop Proceedings. 2015. p. 216–21.
- Djeddi WE, Khadir MT, Yahia SB. Xmap results for oaei 2016. In: Shvaiko P, Euzenat J, Jiménez-Ruiz E, Cheatham M, Hassanzadeh O, Ichise R, editors. Proceedings of the 11th International Workshop on Ontology Matching, volume 1766 of CEUR Workshop Proceedings. 2016. p. 222–6.
- Doshi P, Kolli R, Thomas C. Inexact matching of ontology graphs using expectation-maximization. J Web Semant. 2009;7(2):90–106. doi:10.1016/j.websem.2008.12.001.
- 34. Dragisic Z, Eckert K, Euzenat J, Faria D, Ferrara A, Granada R, Ivanova V, Jiménez-Ruiz E, Kempf AO, Lambrix P, Montanelli S, Paulheim H, Ritze D, Shvaiko P, Solimando A, Trojahn C, Zamazal O, Cuenca Grau B. Results of the ontology alignment evaluation initiative 2014. In: Shvaiko P, Euzenat J, Mao M, Jiménez-Ruiz E, Li J, Ngonga A, editors. Proceedings of the 9th International Workshop on Ontology Matching, volume 1317 of CEUR Workshop Proceedings. 2014. p. 61–104.
- Dragisic Z, Ivanova V, Lambrix P, Faria D, Jiménez-Ruiz E, Pesquita C. User validation in ontology alignment. In: Groth P, Simperl E, Gray A, Sabou M, Krötzsch M, Lecue F, Flöck F, Gil Y, editors. The Semantic Web - ISWC 2016, 15th International Semantic Web Conference, Kobe, Japan, October 17-21, 2016, Proceedings, Part I, volume 9981 of Lecture Notes in Computer Science. Springer. 2016. p. 200–17. doi:10.1007/978-3-319-46523-4 13.
- Euzenat J. Semantic precision and recall for ontology alignment evaluation. In: Veloso MM, editor. Proceedings of the 20th International Joint Conference on Artificial Intelligence. 2007. p. 348–53.
- 37. Euzenat J, Ferrara A, Hollink L, Isaac A, Joslyn C, Malaisé V, Meilicke C, Nikolov A, Pane J, Sabou M, Scharffe F, Shvaiko P, Spiliopoulos V, Stuckenschmidt H, Sváb-Zamazal O, Svátek V, dos Santos CT, Vouros G, Wang S. Results of the ontology alignment evaluation initiative 2009. In: Shvaiko P, Euzenat J, Giunchiglia F, Stuckenschmidt H, Noy N, Rosenthal A, editors. Proceedings of the 4th International Workshop on Ontology Matching, volume 551 of CEUR Workshop Proceedings. 2009. p. 73–126.
- Euzenat J, Ferrara A, Meilicke C, Pane J, Scharffe F, Shvaiko P, Stuckenschmidt H, Sváb-Zamazal O, Svátek V, dos Santos CT. Results of the ontology alignment evaluation initiative 2010. In: Shvaiko P, Euzenat J, Giunchiglia F, Stuckenschmidt H, Mao M, Cruz I, editors. Proceedings of the 5th International Workshop on Ontology Matching, volume 689 of CEUR Workshop Proceedings. 2010. p. 85–117.

- Euzenat J, Ferrara A, van Hage WR, Hollink L, Meilicke C, Nikolov A, Ritze D, Scharffe F, Shvaiko P, Stuckenschmidt H, Sváb-Zamazal O, Trojahn C. Results of the ontology alignment evaluation initiative 2011. In: Shvaiko P, Euzenat J, Heath T, Quix C, Mao M, Cruz I, editors. Proceedings of the 6th International Workshop on Ontology Matching, volume 814 of CEUR Workshop Proceedings. 2011. p. 85–113.
- Euzenat J, Isaac A, Meilicke C, Shvaiko P, Stuckenschmidt H, Sváb O, Svátek V, van Hage WR, Yatskevich M. Results of the ontology alignment evaluation initiative 2007. In: Shvaiko P, Euzenat J, Giunchiglia F, He B, editors. Proceedings of the 2nd International Workshop on Ontology Matching, volume 304 of CEUR Workshop Proceedings. 2007. p. 96–132.
- Euzenat J, Meilicke C, Stuckenschmidt H, Shvaiko P, Trojahn C. Ontology alignment evaluation initiative: Six years of experience. J Data Semant. 2011;XV:158–92. doi:10.1007/978-3-642-22630-4_6.
- 42. Euzenat J, Shvaiko P. Ontology Matching: Springer; 2007.
- Fahad M. Dkp-aom: results for oaei 2015. In: Shvaiko P, Euzenat J, Jiménez-Ruiz E, Cheatham M, Hassanzadeh O, editors. Proceedings of the 10th International Workshop on Ontology Matching, volume 1545 of CEUR Workshop Proceedings. 2015. p. 136–44.
- Fahad M. Dkp-aom: results for oaei 2016. In: Shvaiko P, Euzenat J, Jiménez-Ruiz E, Cheatham M, Hassanzadeh O, Ichise R, editors. Proceedings of the 11th International Workshop on Ontology Matching, volume 1766 of CEUR Workshop Proceedings. 2016. p. 166–71.
- Fahad M, Qadir MA, MNoshairwan W, Iftikhar N. Dkp-om: A semantic based ontology merger. In: Proceedings of I-Media and I-Semantics. 2007. p. 313–22.
- Faria D, Martins C, Nanavaty A, Oliveira D, Sowkarthiga B, Taheri A, Pesquita C, Couto F, Cruz I. Aml results for oaei 2015. In: Shvaiko P, Euzenat J, Jiménez-Ruiz E, Cheatham M, Hassanzadeh O, editors. Proceedings of the 10th International Workshop on Ontology Matching, volume 1545 of CEUR Workshop Proceedings. 2015. p. 116–23.
- 47. Faria D, Martins C, Nanavaty A, Taheri A, Pesquita C, Santos E, Cruz IF, Couto FM. Agreementmakerlight results for oaei 2014. In: Shvaiko P, Euzenat J, Mao M, Jiménez-Ruiz E, Li J, Ngonga A, editors. Proceedings of the 9th International Workshop on Ontology Matching, volume 1317 of CEUR Workshop Proceedings. 2014. p. 105–112.
- Faria D, Pesquita C, BBalasubramani S, Martins C, Cardoso J, Curado H, Couto F, Cruz I. Oaei 2016 results of aml. In: Shvaiko P, Euzenat J, Jiménez-Ruiz E, Cheatham M, Hassanzadeh O, Ichise R, editors. Proceedings of the 11th International Workshop on Ontology Matching, volume 1766 of CEUR Workshop Proceedings. 2016. p. 138–45.
- Faria D, Pesquita C, Santos E, ICruz F, Couto FM. Agreement maker light results for oaei 2013. In: Shvaiko P, Euzenat J, Srinivas K, Mao M, Jiménez-Ruiz E, editors. Proceedings of the 8th International Workshop on Ontology Matching, volume 1111 of CEUR Workshop Proceedings. 2013. p. 101–8.
- Faria D, Pesquita C, Santos E, ICruz F, Couto FM. Agreementmakerlight 2.0: Towards efficient large-scale ontology matching. In: Horridge M, Rospocher M, van Ossenbruggen J, editors. Proceedings of the ISWC 2014 Posters & Demonstrations Track. 2014. p. 457–60.
- Faria D, Pesquita C, Santos E, Palmonari M, Cruz IF, Couto FM. The agreementmakerlight ontology matching system. In: Meersman R, Panetto H, TDillon S, Eder J, Bellahsene Z, Ritter N, PLeenheer D, Dou D, editors. On the Move to Meaningful Internet Systems: OTM 2013 Conferences, volume 8185 of Lecture Notes in Computer Science. Springer. 2013. p. 527–41. doi:10.1007/978-3-642-41030-7_38.
- Fleischhacker D, Stuckenschmidt H. A practical implementation of semantic precision and recall. In: Barolli L, Xhafa F, Vitabile S, Hsu H, editors. Proceedings of the Fourth International Conference on Complex, Intelligent and Software Intensive Systems. 2010. p. 986–91. doi:10.1109/CISIS.2010.97.
- 53. Gracia J, Asooja K. Monolingual and cross-lingual ontology matching with cider-cl: evaluation report for oaei 2013. In: Shvaiko P, Euzenat J, Srinivas K, Mao M, Jiménez-Ruiz E, editors. Proceedings of the 8th International Workshop on Ontology Matching, volume 1111 of CEUR Workshop Proceedings. 2013. p. 109–16.
- 54. Cuenca Grau B, Dragisic Z, Eckert K, Euzenat J, Ferrara A, Granada R, Ivanova V, Jiménez-Ruiz E, AKempf O, Lambrix P, Nikolov A, Paulheim H, Ritze D, Scharffe F, Shvaiko P, Trojahn C, Zamazal O. Results of the ontology alignment evaluation initiative 2013. In: Shvaiko P, Euzenat J, Srinivas K, Mao M, Jiménez-Ruiz E, editors. Proceedings of the 8th

International Workshop on Ontology Matching, volume 1111 of CEUR Workshop Proceedings. 2013. p. 61–100.

- 55. Groß A, Hartung M, Kirsten T, Rahm E. Gomma results for oaei 2012. In: Shvaiko P, Euzenat J, Kementsietsidis A, Mao M, Noy N, Stuckenschmidt H, editors. Proceedings of the 7th International Workshop on Ontology Matching, volume 946 of CEUR Workshop Proceedings. 2012. p. 133–140.
- Guedes A, Baião FA, Revoredo K. On the identification and representation of ontology correspondence antipatterns. In: Baclawski K, Groza T, Hahmann T, Varzinczak IJ, editors. Proceedings of the 8th International Workshop on Modular Ontologies. 2014.
- Gulic M, Vrdoljak B, Banek M. Cromatcher results for oaei 2015. In: Shvaiko P, Euzenat J, Jiménez-Ruiz E, Cheatham M, Hassanzadeh O, editors. Proceedings of the 10th International Workshop on Ontology Matching, volume 1545 of CEUR Workshop Proceedings. 2015. p. 130–5.
- Gulic M, Vrdoljak B, Banek M. Cromatcher: An ontology matching system based on automated weighted aggregation and iterative final alignment. J Web Semant. 2016;41:50–71. doi:10.1016/j.websem.2016.09.001.
- Gulic M, Vrdoljak B, Banek M. Cromatcher results for oaei 2016. In: Shvaiko P, Euzenat J, Jiménez-Ruiz E, Cheatham M, Hassanzadeh O, Ichise R, editors. Proceedings of the 11th International Workshop on Ontology Matching, volume 1766 of CEUR Workshop Proceedings. 2016. p. 153–60.
- Hamdi F, Safar B, Niraula N, Reynaud C. Taxomap in the oaei 2009 alignment contest. In: Shvaiko P, Euzenat J, Giunchiglia F, Stuckenschmidt H, Noy N, Rosenthal A, editors. Proceedings of the 4th International Workshop on Ontology Matching, volume 551 of CEUR Workshop Proceedings. 2009. p. 230–7.
- Hamdi F, Safar B, Niraula N, Reynaud C. Taxomap alignment and refinement modules: results for oaei 2010. In: Shvaiko P, Euzenat J, Giunchiglia F, Stuckenschmidt H, Mao M, Cruz I, editors. Proceedings of the 5th International Workshop on Ontology Matching, volume 689 of CEUR Workshop Proceedings. 2010. p. 212–9.
- Hamdi F, Zargayouna H, Safar B, Reynaud C. Taxomap in the oaei 2008 alignment contest. In: Shvaiko P, Euzenat J, Giunchiglia F, Stuckenschmidt H, editors. Proceedings of the 3rd International Workshop on Ontology Matching, volume 431 of CEUR Workshop Proceedings. 2008. p. 206–13.
- Hamdi F, Reynaud C, Safar B. Pattern-based mapping refinement. In: Cimiano P, Pinto HS, editors. Proceedings of the 17th International Conference on Knowledge Engineering and Management, volume 6317 of Lecture Notes in Computer Science. Springer. 2010. p. 1–15. doi:10.1007/978-3-642-16438-5_1.
- Hayamizu TF, de Coronado S, Fragoso G, Sioutos N, Kadin JA, Ringwald M. The mouse–human anatomy ontology mapping project. Database: The Journal of Biological Databases and Curation. 2012;bar066:1–bar066:10. doi:10.1093/database/bar066.
- Hertling S. Hertuda results for oeai 2012. In: Shvaiko P, Euzenat J, Kementsietsidis A, Mao M, Noy N, Stuckenschmidt H, editors. Proceedings of the 7th International Workshop on Ontology Matching, volume 946 of CEUR Workshop Proceedings. 2012. p. 141–4.
- Hertling S, Paulheim H. Wikimatch results for oeai 2012. In: Shvaiko P, Euzenat J, Kementsietsidis A, Mao M, Noy N, Stuckenschmidt H, editors. Proceedings of the 7th International Workshop on Ontology Matching, volume 946 of CEUR Workshop Proceedings. 2012. p. 220–5.
- 67. Hu W, Qu Y. Falcon-ao. A practical ontology matching system. J Web Semant. 2008;6(3):237–9. doi:10.1016/j.websem.2008.02.006.
- Hu W, Zhao Y, Li D, Cheng G, Wu H, Qu Y. Falcon-ao: results for oaei 2007. In: Shvaiko P, Euzenat J, Giunchiglia F, He B, editors. Proceedings of the 2nd International Workshop on Ontology Matching, volume 304 of CEUR Workshop Proceedings. 2007. p. 170–8.
- Huber J, Sztyler T, Noessner J, Meilicke C. Codi: combinatorial optimization for data integration-results for oaei 2011. In: Shvaiko P, Euzenat J, Heath T, Quix C, Mao M, Cruz I, editors. Proceedings of the 6th International Workshop on Ontology Matching, volume 814 of CEUR Workshop Proceedings. 2011. p. 134–41.
- Ivanova V, Bach B, Pietriga E, Lambrix P. Alignment cubes: Towards interactive visual exploration and evaluation of multiple ontology alignments. In: d'Amato C, Fernandez M, Tamma V, Lecue F, Cudré-Mauroux Ph, Sequeda J, Lange C, Heflin J, editors. The Semantic Web - ISWC 2017, 16th International Semantic Web Conference, Vienna,

Austria, October 21-25, 2017, Proceedings, Part I, volume 10587 of Lecture Notes in Computer Science. Springer. 2017. p. 400–17. doi:10.1007/978-3-319-68288-4_24.

- Ivanova V, Lambrix P. A unified approach for debugging is-a structure and mappings in networked taxonomies. J Biomed Semant. 2013;4: 10:1–10:19. doi:10.1186/2041-1480-4-10.
- Ivanova V, Lambrix P, Åberg J. Requirements for and evaluation of user support for large-scale ontology alignment. In: Gandon F, Sabou M, Sack H, d'Amato C, Cudre-Mauroux P, Zimmermann A, editors. The Semantic Web. Latest Advances and New Domains. ESWC 2015, volume 9088 of Lecture Notes in Computer Science. Springer. 2015. p. 3–20. doi:10.1007/978-3-319-18818-8_1.
- Jachnik A, Szwabe A, Misiorek P, Walkowiak P. Toast results for oaei 2012. In: Shvaiko P, Euzenat J, Kementsietsidis A, Mao M, Noy N, Stuckenschmidt H, editors. Proceedings of the 7th International Workshop on Ontology Matching, volume 946 of CEUR Workshop Proceedings. 2012. p. 205–12.
- 74. Jean-Mary YR, Kabuka MR. Asmov results for oaei 2007. In: Shvaiko P, Euzenat J, Giunchiglia F, He B, editors. Proceedings of the 2nd International Workshop on Ontology Matching, volume 304 of CEUR Workshop Proceedings. 2007. p. 150–9.
- Jean-Mary YR, Kabuka MR. Asmov: results for oaei 2008. In: Shvaiko P, Euzenat J, Giunchiglia F, Stuckenschmidt H, editors. Proceedings of the 3rd International Workshop on Ontology Matching, volume 431 of CEUR Workshop Proceedings. 2008. p. 132–9.
- Jean-Mary YR, Shironoshita EP, Kabuka MR. Asmov: results for oaei 2009. In: Shvaiko P, Euzenat J, Giunchiglia F, Stuckenschmidt H, Noy N, Rosenthal A, editors. Proceedings of the 4th International Workshop on Ontology Matching, volume 551 of CEUR Workshop Proceedings. 2009. p. 152–9.
- Jean-Mary YR, Shironoshita EP, Kabuka MR. Ontology matching with semantic verification. J Web Semant. 2009;7(3):235–51. doi:10.1016/j.websem.2009.04.001.
- Jean-Mary YR, Shironoshita EP, Kabuka MR. Asmov: results for oaei 2010. In: Shvaiko P, Euzenat J, Giunchiglia F, Stuckenschmidt H, Mao M, Cruz I, editors. Proceedings of the 5th International Workshop on Ontology Matching, volume 689 of CEUR Workshop Proceedings. 2010. p. 126–33.
- Jiménez-Ruiz E, Cuenca Grau B, Xia W, Solimando A, Chen X, Cross V, Gong Y, Zhang S, Chennai-Thiagarajan A. Logmap family results for oaei 2014. In: Shvaiko P, Euzenat J, Mao M, Jiménez-Ruiz E, Li J, Ngonga A, editors. Proceedings of the 9th International Workshop on Ontology Matching, volume 1317 of CEUR Workshop Proceedings. 2014. p. 126–34.
- Jiménez-Ruiz E, Cuenca Grau B. Logmap: Logic-based and scalable ontology matching. In: Aroyo L, Welty C, Alani H, Taylor J, Bernstein A, Kagal L, Noy NF, Blomqvist E, editors. Proceedings of the 10th International Semantic Web Conference, volume 7031 of Lecture Notes in Computer Science. Springer. 2011. p. 273–88. doi:10.1007/978-3-642-25073-6 18.
- Jiménez-Ruiz E, Cuenca Grau B, Cross V. Logmap family participation in the oaei 2016. In: Shvaiko P, Euzenat J, Jiménez-Ruiz E, Cheatham M, Hassanzadeh O, Ichise R, editors. Proceedings of the 11th International Workshop on Ontology Matching, volume 1766 of CEUR Workshop Proceedings. 2016. p. 185–9.
- Jiménez-Ruiz E, Cuenca Grau B, Horrocks I. Logmap and logmaplt results for oaei 2012. In: Shvaiko P, Euzenat J, Kementsietsidis A, Mao M, Noy N, Stuckenschmidt H, editors. Proceedings of the 7th International Workshop on Ontology Matching, volume 946 of CEUR Workshop Proceedings. 2012. p. 152–9.
- Jiménez-Ruiz E, Cuenca Grau B, Horrocks I. Logmap and logmaplt results for oaei 2013. In: Shvaiko P, Euzenat J, Srinivas K, Mao M, Jiménez-Ruiz E, editors. Proceedings of the 8th International Workshop on Ontology Matching, volume 1111 of CEUR Workshop Proceedings. 2013. p. 131–8.
- Jiménez-Ruiz E, Cuenca Grau B, Solimando A, Cross V. Logmap family results for oaei 2015. In: Shvaiko P, Euzenat J, Jiménez-Ruiz E, Cheatham M, Hassanzadeh O, editors. Proceedings of the 10th International Workshop on Ontology Matching, volume 1545 of CEUR Workshop Proceedings. 2015. p. 171–5.
- Jiménez-Ruiz E, Cuenca Grau B, Zhou Y, Horrocks I. Large-scale interactive ontology matching: Algorithms and implementation. In: Raedt LD, Bessiere C, Dubois D, Doherty P, Frasconi P, Heintz F, Lucas P,

editors. Proceedings of the 20th European Conference on Artificial Intelligence. 2012. p. 444–9. doi:10.3233/978-1-61499-098-7-444.

- Jiménez-Ruiz E, Morant A, Cuenca Grau B. Logmap results for oaei 2011.
 In: Shvaiko P, Euzenat J, Heath T, Quix C, Mao M, Cruz I, editors.
 Proceedings of the 6th International Workshop on Ontology Matching, volume 814 of CEUR Workshop Proceedings. 2011. p. 163–70.
- Kalfoglou Y, Schorlemmer M. Ontology mapping: the state of the art. Knowl Eng Rev. 2003;18(1):1–31.
- Kammoun A, Diallo G. Servomap results for oaei 2013. In: Shvaiko P, Euzenat J, Srinivas K, Mao M, Jiménez-Ruiz E, editors. Proceedings of the 8th International Workshop on Ontology Matching, volume 1111 of CEUR Workshop Proceedings. 2013. p. 169–76.
- Kensche D, Quix C, Li X, Li Y. Geromesuite: A system for holistic generic model management. In: Koch C, Gehrke J, Garofalakis MN, Srivastava D, Aberer K, Deshpande A, Florescu D, Chan CY, Ganti V, Kanne C, Klas W, Neuhold EJ, editors. Proceedings of the 33rd International Conference on Very Large Data Bases. 2007. p. 1322–5.
- Kheder N, Diallo G. Servombi at oaei 2015. In: Shvaiko P, Euzenat J, Jiménez-Ruiz E, Cheatham M, Hassanzadeh O, editors. Proceedings of the 10th International Workshop on Ontology Matching, volume 1545 of CEUR Workshop Proceedings. 2015. p. 200–7.
- Khiat A, Benaissa M. Aot/aotl results for oaei 2014. In: Shvaiko P, Euzenat J, Mao M, Jiménez-Ruiz E, Li J, Ngonga A, editors. Proceedings of the 9th International Workshop on Ontology Matching, volume 1317 of CEUR Workshop Proceedings. 2014. p. 113–9.
- Kirsten T, Groß A, Hartung M, Rahm E. GOMMA: a component-based infrastructure for managing and analyzing life science ontologies and their evolution. J Biomed Semant. 2011;2:6. doi:10.1186/2041-1480-2-6.
- Kuo I-H, Wu T-T. Odgoms results for oaei 2013. In: Shvaiko P, Euzenat J, Srinivas K, Mao M, Jiménez-Ruiz E, editors. Proceedings of the 8th International Workshop on Ontology Matching, volume 1111 of CEUR Workshop Proceedings. 2013. p. 153–60.
- Lambrix P. Part-Whole Reasoning in an Object-Centered Framework, volume 1771 of Lecture Notes in Computer Science. Springer. 2000. doi:10.1007/3-540-46440-9.
- Lambrix P, Kaliyaperumal R. A session-based ontology alignment approach enabling user involvement. Semantic Web J. 2017;8(2): 225–51. doi:10.3233/SW-.160243.
- Lambrix P, Liu Q. Using partial reference alignments to align ontologies. In: Aroyo L, Traverso P, Ciravegna F, Cimiano P, Heath T, Hyvönen E, Mizoguchi R, Oren E, Sabou M, Simperl E, editors. The Semantic Web: Research and Applications - 6th European Semantic Web Conference, ESWC 2009 Heraklion, Crete, Greece, May 31-June 4, 2009 Proceedings, volume 5554 of Lecture Notes in Computer Science. Springer. 2009. p. 188–202. doi:10.1007/978-3-642-02121-3_17.
- Lambrix P, Liu Q. Debugging the missing is-a structure within taxonomies networked by partial reference alignments. Data Knowl Eng. 2013;86:179–205. doi:10.1016/j.datak.2013.03.003.
- Lambrix P, Liu Q, Tan H. Repairing the missing is-a structure of ontologies. In: Gomez-Perez A, Yu Y, Ding Y, editors. The Semantic Web, Fourth Asian Conference, ASWC 2009, Shanghai, China, December 6-9, 2009. Proceedings, volume 5926 of Lecture Notes in Computer Science. Springer. 2009. p. 76–90. doi:10.1007/978-3-642-10871-6_6.
- Lambrix P, Strömbäck L, Tan H. Information integration in bioinformatics with ontologies and standards. In: Bry F, Maluszynski J, editors. Semantic Techniques for the Web: The REWERSE perspective, volume 5500 of Lecture Notes in Computer Science, chapter 8. Springer. 2009. p. 343–76. doi:10.1007/978-3-642-04581-3_8.
- Lambrix P, Tan H. Sambo a system for aligning and merging biomedical ontologies. J Web Semant. 2006;4(3):196–206. doi:10.1016/j.websem.2006.05.003.
- 101. Lambrix P, Tan H, Liu Q. Sambo and sambodtf results for the ontology alignment evaluation initiative 2008. In: Shvaiko P, Euzenat J, Giunchiglia F, Stuckenschmidt H, editors. Proceedings of the 3rd International Workshop on Ontology Matching, volume 431 of CEUR Workshop Proceedings. 2008. p. 190–8.
- Lambrix P, Wei-Kleiner F, Dragisic Z. Completing the is-a structure in light-weight ontologies. J Biomed Semant. 2015;6:12:1–12:26. doi:10.1186/s13326-015-0002-8.
- Li J, Tang J, Li Y. Luo Q. Rimom: A dynamic multistrategy ontology alignment framework. IEEE Trans Knowl Data Eng. 2009;21(8):1218–32. doi:10.1109/TKDE.2008.202.

- 104. Li W. Combining sum-product network and noisy-or model for ontology matching. In: Shvaiko P, Euzenat J, Jiménez-Ruiz E, Cheatham M, Hassanzadeh O, editors. Proceedings of the 10th International Workshop on Ontology Matching, volume 1545 of CEUR Workshop Proceedings. 2015. p. 35–9.
- Li W, Sun Q. Gmap: results for oaei 2015. In: Shvaiko P, Euzenat J, Jiménez-Ruiz E, Cheatham M, Hassanzadeh O, editors. Proceedings of the 10th International Workshop on Ontology Matching, volume 1545 of CEUR Workshop Proceedings. 2015. p. 150–7.
- 106. Li Y, Zhong Q, Li J, Tang J. Rimom results for oaei 2007. In: Shvaiko P, Euzenat J, Giunchiglia F, He B, editors. Proceedings of the 2nd International Workshop on Ontology Matching, volume 304 of CEUR Workshop Proceedings. 2007. p. 227–35.
- 107. Mao M, Peng Y. The prior: results for oaei campaign 2007. In: Shvaiko P, Euzenat J, Giunchiglia F, He B, editors. Proceedings of the 2nd International Workshop on Ontology Matching, volume 304 of CEUR Workshop Proceedings. 2007. p. 219–26.
- Mao M, Peng Y, Spring M. A profile propagation and information retrieval based ontology mapping approach. In: Third International Conference on Semantics, Knowledge and Grid. 2007. p. 164–9. doi:10.1109/SKG.2007.107.
- Mao M, Peng Y, Spring M. Neural network based constraint satisfaction in ontology mapping. In: Fox D, Gomes CP, editors. Proceedings of the Twenty-Third AAAI Conference on Artificial Intelligence. 2008. p. 1207–12.
- 110. Megdiche I, Teste O, Trojahn C. An extensible linear approach for holistic ontology matching. In: Groth PT, Simperl E, Gray AJG, Sabou M, Krötzsch M, Lécué F, Flöck F, Gil Y, editors. Proceedings of the 15th International Semantic Web Conference, volume 9981 of Lecture Notes in Computer Science. Springer. 2016. p. 393–410. doi:10.1007/978-3-319-46523-4_24.
- 111. Megdiche I, Teste O, Trojahn C. Lphom results for oaei 2016. In: Shvaiko P, Euzenat J, Jiménez-Ruiz E, Cheatham M, Hassanzadeh O, Ichise R, editors. Proceedings of the 11th International Workshop on Ontology Matching, volume 1766 of CEUR Workshop Proceedings. 2016. p. 190–5.
- 112. Melnik S, Garcia-Molina H, Rahm E. Similarity flooding: A versatile graph matching algorithm and its application to schema matching. In: Agrawal R, Dittrich K, Ngu AH, editors. Proceedings of the 18th International Conference on Data Engineering. IEEE Computer Society. 2002. p. 117–28. doi:10.1109/ICDE.2002.994702.
- 113. Müller A. Towards an unsupervised ontology matching system using outlier analysis. Master's thesis. Germany: University of Mannheim; 2015.
- 114. Nagy M, Vargas-Vera M. Experimental evaluation of multi-agent ontology mapping framework. In: Iliadis LS, Maglogiannis I, Tsoumakas G, Vlahavas IP, Bramer M, editors. Proceedings of the 5TH IFIP Conference on Artificial Intelligence Applications and Innovations. 2009. p. 145–50. doi:10.1007/978-1-4419-0221-4_18.
- 115. Nagy M, Vargas-Vera M, Motta E. Dssim: managing uncertainty on the semantic web. In: Shvaiko P, Euzenat J, Giunchiglia F, He B, editors. Proceedings of the 2nd International Workshop on Ontology Matching, volume 304 of CEUR Workshop Proceedings. 2007. p. 160–9.
- 116. Nagy M, Vargas-Vera M, Stolarski P. Dssim results for oaei 2009. In: Shvaiko P, Euzenat J, Giunchiglia F, Stuckenschmidt H, Noy N, Rosenthal A, editors. Proceedings of the 4th International Workshop on Ontology Matching, volume 551 of CEUR Workshop Proceedings. 2009. p. 160–9.
- Nagy M, Vargas-Vera M, Stolarski P, Motta E. Dssim results for oaei 2008. In: Shvaiko P, Euzenat J, Giunchiglia F, Stuckenschmidt H, editors. Proceedings of the 3rd International Workshop on Ontology Matching, volume 431 of CEUR Workshop Proceedings. 2008. p. 147–59.
- 118. Ngo D, Bellahsene Z. Yam++ results for oaei 2012. In: Shvaiko P, Euzenat J, Kementsietsidis A, Mao M, Noy N, Stuckenschmidt H, editors. Proceedings of the 7th International Workshop on Ontology Matching, volume 946 of CEUR Workshop Proceedings. 2012. p. 226–33.
- 119. Ngo D, Bellahsene Z. Yam++ results for oaei 2013. In: Shvaiko P, Euzenat J, Srinivas K, Mao M, Jiménez-Ruiz E, editors. Proceedings of the 8th International Workshop on Ontology Matching, volume 1111 of CEUR Workshop Proceedings. 2013. p. 211–8.
- Ngo D, Bellahsene Z. Overview of yam++ (not) yet another matcher for ontology alignment task. J Web Semant. 2016;41:30–49. doi:10.1016/j.websem.2016.09.002.

- Niepert M, Meilicke C, Stuckenschmidt H. A probabilistic-logical framework for ontology matching. In: Fox M, Poole D, editors. Proceedings of the Twenty-Fourth AAAI Conference on Artificial Intelligence. 2010.
- 122. Noessner J, Niepert M. Codi: Combinatorial optimization for data integration: results for oaei 2010. In: Shvaiko P, Euzenat J, Giunchiglia F, Stuckenschmidt H, Mao M, Cruz I, editors. Proceedings of the 5th International Workshop on Ontology Matching, volume 689 of CEUR Workshop Proceedings. 2010. p. 142–9.
- 123. Noy NF. Semantic integration: A survey of ontology-based approaches. SIGMOD Rec. 2004;33(4):65–70.
- Noy NF, Crubezy M, Fergerson RW, Knublauch H, Tu SW, Vendetti J, Musen MA. Protégé-2000: An open-source ontology-development and knowledge-acquisition environment. In: AMIA Annual Symposium Proceedings. 2003. p. 953.
- 125. Paulheim H. Wesee-match results for oeai 2012. In: Shvaiko P, Euzenat J, Kementsietsidis A, Mao M, Noy N, Stuckenschmidt H, editors. Proceedings of the 7th International Workshop on Ontology Matching, volume 946 of CEUR Workshop Proceedings. 2012. p. 213–19.
- 126. Paulheim H, Hertling S. Wesee-match results for oaei 2013. In: Shvaiko P, Euzenat J, Srinivas K, Mao M, Jiménez-Ruiz E, editors. Proceedings of the 8th International Workshop on Ontology Matching, volume 1111 of CEUR Workshop Proceedings. 2013. p. 197–202.
- 127. Paulheim H, Hertling S, Ritze D. Towards evaluating interactive ontology matching tools. In: Cimiano P, Corcho O, Presutti V, Hollink L, Rudolph S, editors. The Semantic Web: Semantics and Big Data, 10th International Conference, ESWC 2013, Montpellier, France, May 26-30, 2013. Proceedings. p. 31–45.
- 128. Pesquita C, Faria D, Santos E, Couto FM. To repair or not to repair: reconciling correctness and coherence in ontology reference alignments. In: Shvaiko P, Euzenat J, Srinivas K, Mao M, Jiménez-Ruiz E, editors. Proceedings of the 8th International Workshop on Ontology Matching, volume 1111 of CEUR Workshop Proceedings. 2013. p. 13–24.
- 129. Pesquita C, Stroe C, Cruz I, Couto F. Blooms on agreementmaker: results for oaei 2010. In: Shvaiko P, Euzenat J, Giunchiglia F, Stuckenschmidt H, Mao M, Cruz I, editors. Proceedings of the 5th International Workshop on Ontology Matching, volume 689 of CEUR Workshop Proceedings. 2010. p. 134–41.
- 130. Quix C, Gal A, Sagi T, Kensche D. An integrated matching system: Geromesuite and smb-results for oaei 2010. In: Shvaiko P, Euzenat J, Giunchiglia F, Stuckenschmidt H, Mao M, Cruz I, editors. Proceedings of the 5th International Workshop on Ontology Matching, volume 689 of CEUR Workshop Proceedings. 2010. p. 166–71.
- 131. Reul Q, Kosimap PanJZ. Ontology alignments results for oaei 2009. In: Shvaiko P, Euzenat J, Giunchiglia F, Stuckenschmidt H, Noy N, Rosenthal A, editors. Proceedings of the 4th International Workshop on Ontology Matching, volume 551 of CEUR Workshop Proceedings. 2009. p. 177–85.
- 132. Reul Q, Kosimap PanJZ. Use of description logic reasoning to align heterogeneous ontologies. In: Haarslev V, Toman D, Weddell GE, editors. Proceedings of the 23rd International Workshop on Description Logics, volume 573 of CEUR Workshop Proceedings. 2010. p. 497–508.
- 133. Ritze D, Paulheim H, Eckert K. Evaluation measures for ontology matchers in supervised matching scenarios. In: Alani H, Kagal L, Fokoue A, Groth PT, Biemann C, Parreira JX, Aroyo L, Noy NF, Welty C, Janowicz K, editors. The Semantic Web - ISWC 2013 - 12th International Semantic Web Conference, Sydney, NSW, Australia, October 21-25, 2013, Proceedings, Part II. 2013. p. 392–407. doi:10.1007/978-3-642-41338-4_25.
- 134. Schadd FC, Roos N. Maasmatch results for oaei 2011. In: Shvaiko P, Euzenat J, Heath T, Quix C, Mao M, Cruz I, editors. Proceedings of the 6th International Workshop on Ontology Matching, volume 814 of CEUR Workshop Proceedings. 2011. p. 171–8.
- 135. Schadd FC, Roos N. Maasmatch results for oaei 2012. In: Shvaiko P, Euzenat J, Kementsietsidis A, Mao M, Noy N, Stuckenschmidt H, editors. Proceedings of the 7th International Workshop on Ontology Matching, volume 946 of CEUR Workshop Proceedings. 2012. p. 160–7.
- 136. Schadd FC, Roos N. Summary of the maasmatch participation in the oaei-2013 campaign. In: Shvaiko P, Euzenat J, Srinivas K, Mao M, Jiménez-Ruiz E, editors. Proceedings of the 8th International Workshop on Ontology Matching, volume 1111 of CEUR Workshop Proceedings. 2013. p. 139–45.

- 137. Schadd FC, Roos N. Alignment evaluation of maasmatch for the oaei 2014 campaign. In: Shvaiko P, Euzenat J, Mao M, Jiménez-Ruiz E, Li J, Ngonga A, editors. Proceedings of the 9th International Workshop on Ontology Matching, volume 1317 of CEUR Workshop Proceedings. 2014. p. 135–41.
- Schadd FC. Word-sense disambiguation for ontology mapping: Concept disambiguation using virtual documents and information retrieval techniques. J Data Semant. 2015;4(3):167–86. doi:10.1007/s13740-014-0045-5.
- 139. Schwichtenberg S, Engels G. Rsdl workbench results for oaei 2015. In: Shvaiko P, Euzenat J, Jiménez-Ruiz E, Cheatham M, Hassanzadeh O, editors. Proceedings of the 10th International Workshop on Ontology Matching, volume 1545 of CEUR Workshop Proceedings. 2015. p. 192–9.
- Schwichtenberg S, Gerth C, Engels G. Rsdl workbench results for oaei 2014. In: Shvaiko P, Euzenat J, Mao M, Jiménez-Ruiz E, Li J, Ngonga A, editors. Proceedings of the 9th International Workshop on Ontology Matching, volume 1317 of CEUR Workshop Proceedings. 2014. p. 155–62.
- 141. Seddiqui MH, Aono M. Alignment results of anchor-flood algorithm for oaei-2008. In: Shvaiko P, Euzenat J, Giunchiglia F, Stuckenschmidt H, editors. Proceedings of the 3rd International Workshop on Ontology Matching, volume 431 of CEUR Workshop Proceedings. 2008. p. 120–7.
- 142. Seddiqui MH, Aono M. Anchor-flood: results for oaei 2009. In: Shvaiko P, Euzenat J, Giunchiglia F, Stuckenschmidt H, Noy N, Rosenthal A, editors. Proceedings of the 4th International Workshop on Ontology Matching, volume 551 of CEUR Workshop Proceedings. 2009. p. 127–34.
- Seddiqui MH, Aono M. An efficient and scalable algorithm for segmented alignment of ontologies of arbitrary size. J Web Semant. 2009;7(4):344–56. doi:10.1016/j.websem.2009.09.001.
- 144. Shvaiko P, Euzenat J. A survey of schema-based matching approaches. J Data Semant. 2005;IV:146–71.
- Shvaiko P, Euzenat J. Ontology matching: state of the art and future challenges. IEEE Trans Knowl Data Eng. 2013;25(1):158–76. doi:10.1109/TKDE.2011.253.
- Spiliopoulos V, Vouros GA, Karkaletsis V. On the discovery of subsumption relations for the alignment of ontologies. J Web Semant. 2010;8(1):69–88. doi:10.1016/j.websem.2010.01.001.
- 147. Sunna W, Cruz I. Using the agreementmaker to align ontologies for the oaei campaign 2007. In: Shvaiko P, Euzenat J, Giunchiglia F, He B, editors. Proceedings of the 2nd International Workshop on Ontology Matching, volume 304 of CEUR Workshop Proceedings. 2007. p. 133–8.
- Szwabe A, Misiorek P, Walkowiak P. Tensor-based relational learning for ontology matching. In: Graña M, Toro C, Posada J, Howlett RJ, Jain LC, editors. 16th Annual KES Conference on Advances in Knowledge-Based and Intelligent Information and Engineering Systems. 2012. p. 509–18. doi:10.3233/978-1-61499-105-2-509.
- 149. Tan H, Lambrix P. Sambo results for the ontology alignment evaluation initiative 2007. In: Shvaiko P, Euzenat J, Giunchiglia F, He B, editors. Proceedings of the 2nd International Workshop on Ontology Matching, volume 304 of CEUR Workshop Proceedings. 2007. p. 236–43.
- 150. Thayasivam U, Chaudhari T, Doshi P. Optima+ results for oaei 2012. In: Shvaiko P, Euzenat J, Kementsietsidis A, Mao M, Noy N, Stuckenschmidt H, editors. Proceedings of the 7th International Workshop on Ontology Matching, volume 946 of CEUR Workshop Proceedings. 2012. p. 181–8.
- 151. Thayasivam U, Doshi P. Improved convergence of iterative ontology alignment using block-coordinate descent. In: Hoffmann J, Selman B, editors. Proceedings of the Twenty-Sixth AAAI Conference on Artificial Intelligence. 2012.
- 152. Tigrine AN, Bellahsene Z, Todorov K. Light-weight cross-lingual ontology matching with LYAM++. In: Debruyne C, Panetto H, Meersman R, Dillon TS, Weichhart G, An Y, Ardagna CA, editors. On the Move to Meaningful Internet Systems: OTM 2015 Conferences, volume 9415 of Lecture Notes in Computer Science. Springer. 2015. p. 527–44. doi:10.1007/978-3-319-26148-5_36.
- 153. Tigrine AN, Bellahsene Z, Todorov K. Lyam++ results for oaei 2016. In: Shvaiko P, Euzenat J, Jiménez-Ruiz E, Cheatham M, Hassanzadeh O, Ichise R, editors. Proceedings of the 11th International Workshop on Ontology Matching, volume 1766 of CEUR Workshop Proceedings. 2016. p. 196–200.
- 154. Tran Q-V, Ichise R, Ho B-Q. Cluster-based similarity aggregation for ontology matching. In: Shvaiko P, Euzenat J, Heath T, Quix C, Mao M, Cruz I, editors. Proceedings of the 6th International Workshop on

Ontology Matching, volume 814 of CEUR Workshop Proceedings. 2011. p. 142–7.

- 155. Trillo R, Gracia J, Espinoza M, Mena E. Discovering the semantics of user keywords. J UCS. 2007;13(12):1908–35. doi:10.3217/jucs-013-12-1908.
- 156. Wang P. Lily results on seals platform for oaei 2011. In: Shvaiko P, Euzenat J, Heath T, Quix C, Mao M, Cruz I, editors. Proceedings of the 6th International Workshop on Ontology Matching, volume 814 of CEUR Workshop Proceedings. 2011. p. 156–62.
- 157. Wang P, Wang W. Lily results for oaei 2016. In: Shvaiko P, Euzenat J, Jiménez-Ruiz E, Cheatham M, Hassanzadeh O, Ichise R, editors. Proceedings of the 11th International Workshop on Ontology Matching, volume 1766 of CEUR Workshop Proceedings. 2016. p. 178–84.
- Wang P, Xu B. Lily: the results for the ontology alignment contest oaei 2007. In: Shvaiko P, Euzenat J, Giunchiglia F, He B, editors. Proceedings of the 2nd International Workshop on Ontology Matching, volume 304 of CEUR Workshop Proceedings. 2007. p. 179–87.
- 159. Wang P, Xu B. Lily: ontology alignment results for oaei 2008. In: Shvaiko P, Euzenat J, Giunchiglia F, Stuckenschmidt H, editors. Proceedings of the 3rd International Workshop on Ontology Matching, volume 431 of CEUR Workshop Proceedings. 2008. p. 167–75.
- 160. Wang P, Xu B. An effective similarity propagation method for matching ontologies without sufficient or regular linguistic information. In: Gómez-Pérez A, Yu Y, Ding Y, editors. Proceedings of the 4th Asian Semantic Conference, volume 5926 of Lecture Notes in Computer Science. Springer. 2009. p. 105–19. doi:10.1007/978-3-642-10871-6_8.
- 161. Wang P, Xu B. Lily: ontology alignment results for oaei 2009. In: Shvaiko P, Euzenat J, Giunchiglia F, Stuckenschmidt H, Noy N, Rosenthal A, editors. Proceedings of the 4th International Workshop on Ontology Matching, volume 551 of CEUR Workshop Proceedings. 2009. p. 186–92.
- Wang P, Zhou Y, Xu B. Matching large ontologies based on reduction anchors. In: Walsh T, editor. Proceedings of the 22nd International Joint Conference on Artificial Intelligence. 2011. p. 2343–8. doi:10.5591/978-1-57735-516-8/IJCAI11-390.
- 163. Wang S, Wang G, Liu X. Results of nbjlm for oaei 2010. In: Shvaiko P, Euzenat J, Giunchiglia F, Stuckenschmidt H, Mao M, Cruz I, editors. Proceedings of the 5th International Workshop on Ontology Matching, volume 689 of CEUR Workshop Proceedings. 2010. p. 187–94.
- 164. Wang W, Wang P. Lily results for oaei 2015. In: Shvaiko P, Euzenat J, Jiménez-Ruiz E, Cheatham M, Hassanzadeh O, editors. Proceedings of the 10th International Workshop on Ontology Matching, volume 1545 of CEUR Workshop Proceedings. 2015. p. 162–70.
- 165. Xu P, Tao H, Zang T, Wang Y. Alignment results of sobom for oaei 2009. In: Shvaiko P, Euzenat J, Giunchiglia F, Stuckenschmidt H, Noy N, Rosenthal A, editors. Proceedings of the 4th International Workshop on Ontology Matching, volume 551 of CEUR Workshop Proceedings. 2009. p. 216–23.
- 166. Xu P, Wang Y, Cheng L, Zang T. Alignment results of sobom for oaei 2010. In: Shvaiko P, Euzenat J, Giunchiglia F, Stuckenschmidt H, Mao M, Cruz I, editors. Proceedings of the 5th International Workshop on Ontology Matching, volume 689 of CEUR Workshop Proceedings. 2010. p. 203–11.
- 167. Zargayouna H, Safar B, Reynaud C. Taxomap in the oaei 2007 alignment contest. In: Shvaiko P, Euzenat J, Giunchiglia F, He B, editors. Proceedings of the 2nd International Workshop on Ontology Matching, volume 304 of CEUR Workshop Proceedings. 2007. p. 267–75.
- 168. Zhang S, Bodenreider O. Hybrid alignment strategy for anatomical ontologies: results of the 2007 ontology alignment contest. In: Shvaiko P, Euzenat J, Giunchiglia F, He B, editors. Proceedings of the 2nd International Workshop on Ontology Matching, volume 304 of CEUR Workshop Proceedings. 2007. p. 139–49.
- Zhang S, Bodenreider O. Identifying mismatches in alignments of large anatomical ontologies. In: AMIA Annual Symposium Proceedings, volume 2007. 2007. p. 851.
- 170. Zhang X, Zhong Q, Li J, Tang J, Xie G, Li H. Rimom results for oaei 2008. In: Shvaiko P, Euzenat J, Giunchiglia F, Stuckenschmidt H, editors. Proceedings of the 3rd International Workshop on Ontology Matching, volume 431 of CEUR Workshop Proceedings. 2008. p. 182–9.
- 171. Zhang X, Zhong Q, Shi F, Li J, Tang J. Rimom results for oaei 2009. In: Shvaiko P, Euzenat J, Giunchiglia F, Stuckenschmidt H, Noy N, Rosenthal A, editors. Proceedings of the 4th International Workshop on Ontology Matching, volume 551 of CEUR Workshop Proceedings. 2009. p. 208–15.

- 172. Zhang Y, Wang X, He S, Liu K, Zhao J, Lv X. lama results for oaei 2013. In: Shvaiko P, Euzenat J, Srinivas K, Mao M, Jiménez-Ruiz E, editors. Proceedings of the 8th International Workshop on Ontology Matching, volume 1111 of CEUR Workshop Proceedings. 2013. p. 123–30.
- 173. Zhao M, Zhang S. Fca-map results for oaei 2016. In: Shvaiko P, Euzenat J, Jiménez-Ruiz E, Cheatham M, Hassanzadeh O, Ichise R, editors. Proceedings of the 11th International Workshop on Ontology Matching, volume 1766 of CEUR Workshop Proceedings. 2016. p. 172–77.
- 174. Zhao M, Zhang S. Identifying and validating ontology mappings by formal concept analysis. In: Shvaiko P, Euzenat J, Jiménez-Ruiz E, Cheatham M, Hassanzadeh O, Ichise R, editors. Proceedings of the 11th International Workshop on Ontology Matching, volume 1766 of CEUR Workshop Proceedings. 2016. p. 61–72.

Submit your next manuscript to BioMed Central and we will help you at every step:

- We accept pre-submission inquiries
- Our selector tool helps you to find the most relevant journal
- We provide round the clock customer support
- Convenient online submission
- Thorough peer review
- Inclusion in PubMed and all major indexing services
- Maximum visibility for your research

Submit your manuscript at www.biomedcentral.com/submit

